- Pain Symptom Manage 2003; 25:519-527.
- 121. Mularski RA, White-Chu F, Overbay D, Miller L, Asch SM, Ganzini L. Measuring pain as the 5th vital sign does not improve quality of pain management. J Gen Intern Med 2006; 21:607-612.
- Nickerson JW, Attaran A. The inadequate treatment of pain: Collateral damage from the war on drugs. PLoS Med 2012; 9:e1001153.
- 123. Gilson AM, Maurer MA, Joranson DE. State medical board members' beliefs about pain, addiction, and diversion and abuse: A changing regulatory environment. J Pain 2007; 8:682-691.
- 124. Lipman AG. Pain as a human right: The 2004 Global Day Against Pain. J Pain Palliat Care Pharmacother 2005; 19:85-100.
- Lohman D, Schleifer R, Amon JJ. Access to pain treatment as a human right. BMC Med 2010; 8:8.
- 126. Inadequate pain treatment is a public health crisis. Drug war shouldn't claim new victims. StarTribune, April 21, 2011. www.startribune.com/opinion/editorials/120420264.html
- 127. Becker WC, Fiellin DA, Gallagher RM, Barth KS, Ross JT, Oslin DW. The association between chronic pain and prescription drug abuse in veterans. Pain Med 2009; 10:531-536.
- War on Drugs. Report of the Global Commission on Drug Policy. June 2011. www.globalcommissionondrugs.org/reports/
- 129. Gómez-Batiste X, Porta-Sales J, Pascual A, Nabal M, Espinosa J, Paz S, Minguell C, Rodríguez D, Esperalba J, Stjernswärd J, Geli M; Palliative Care Advisory Committee of the Standing Advisory Committee for Socio-Health Affairs, Department of Health, Government of Catalonia. Catalonia WHO palliative care demonstration project at 15 Years (2005). J Pain Symptom Manage 2007; 33:584-590.
- 130. Dasgupta N, Mandl K, Brownstein J. Breaking the news or fueling the epidemic? Temporal association between news media report volume and opioid-related mortality. PLoS ONE 2009; 4:e7758.
- Painful drug war victory. The Washington Times. August 16, 2007. www.washingtontimes.com/news/2007/aug/16/painful-drug-war-victory/?page=all
- 132. Noble M, Tregear SJ, Treadwell JR, Schoelles K. Long-term opioid therapy for chronic noncancer pain: A system-

- atic review and meta-analysis of efficacy and safety. *J Pain Symptom Manage* 2008; 35:214-228.
- 133. Substance Abuse and Mental Health Services Administration. Results from the 2010 National Survey on Drug Use and Health: Summary of National Findings. NSDUH Series H-41, HHS Publication No. (SMA) 11-4658. Substance Abuse and Mental Health Services Administration, Rockville, MD, 2011.
 - w w w . s a m h s a . g o v / d a t a / NSDUH/2k1oNSDUH/2k1oResults.pdf
- 134. Becker WC, Tobin DG, Fiellin DA. Nonmedical use of opioid analgesics obtained directly from physicians: Prevalence and correlates. Arch Intern Med 2011; 171:1034-1036.
- 135. Dunn KM, Saunders KW, Rutter CM, Banta-Green CJ, Merrill JO, Sullivan MD, Weisner CM, Silverberg MJ, Campbell CI, Psaty BM, Von Korff M. Overdose and prescribed opioids: Associations among chronic non-cancer pain patients. Ann Intern Med 2010; 152:85-92.
- 136. Fishbain DA, Cole B, Lewis J, Rosomoff HL, Rosomoff RS. What percentage of chronic nonmalignant pain patients exposed to chronic opioid analgesic therapy develop abuse/addiction and/or aberrant drug-related behaviors? A structured evidence-based review. Pain Med 2008; 9:444-459.
- Fleming MF, Balousek SL, Klessig CL, Mundt MP, Brown DD. Substance use disorders in a primary care sample receiving daily opioid therapy. J Pain 2007; 8:573-582.
- 138. Sullivan MD, Edlund MJ, Fan MY, Devries A, Brennan Braden J, Martin BC. Risks for possible and probable opioid misuse among recipients of chronic opioid therapy in commercial and medicaid insurance plans: The TROUP Study. Pain 2010; 150:332-339.
- 139. Inciardi JA, Surratt HL, Cicero TJ, Beard RA. Prescription opioid abuse and diversion in an urban community: The results of an ultrarapid assessment. Pain Med 2009; 10:537-548.
- 140. United Kingdom. Department of Health. Prescription drug addiction addressed. May 11, 2011. www.dh.gov.uk/en/Media-Centre/Pressreleases/DH_126674
- Ruetsch C. Empirical view of opioid dependence. J Manag Care Pharm 2010; 16:S9-S13.
- 142. Butler SF, Black RA, Serrano JM, Wood ME, Budman SH. Characteristics of prescription opioid abusers in treatment:

- Prescription opioid use history, age, use patterns, and functional severity. *J Opioid Manag* 2010; 6:239-241, 246-252.
- Ling W, Mooney L, Hillhouse M. Prescription opioid abuse, pain and addiction: Clinical issues and implications. Drug Alcohol Rev 2011; 30:300-305.
- Medicare prescription drug abuse a problem: GAO. Washington, October 4, 2011.
 - www.reuters.com/article/2011/10/04/ u s - m e d i c a r e - f r a u d - i d U S -TRE7935LD20111004
- 145. Brown J, Setnik B, Lee K, Wase L, Roland CL, Cleveland JM, Siegel S, Katz N. Assessment, stratification, and monitoring of the risk for prescription opioid misuse and abuse in the primary care setting. J Opioid Manag 2011; 7:467-483.
- 146. Macey TA, Morasco BJ, Duckart JP, Dobscha SK. Patterns and correlates of prescription opioid use in OEF/OIF veterans with chronic noncancer pain. *Pain Med* 2011; 12:1502-1509.
- 147. Weisner CM, Campbell CI, Ray GT, Saunders K, Merrill JO, Banta-Green C, Sullivan MD, Silverberg MJ, Mertens JR, Boudreau D, Von Korff M. Trends in prescribed opioid therapy for non-cancer pain for individuals with prior substance use disorders. *Pain* 2009; 145:287-293.
- 148. Campbell CI, Weisner C, Leresche L, Ray GT, Saunders K, Sullivan MD, Banta-Green CJ, Merrill JO, Silverberg MJ, Boudreau D, Satre DD, Von Korff M. Age and gender trends in long-term opioid analgesic use for noncancer pain. Am J Public Health 2010; 100:2541-2547.
- 149. Pesce A, Rosenthal M, West R, West C, Crews B, Mikel C, Almazan P, Latyshev S. An evaluation of the diagnostic accuracy of liquid chromatography-tandem mass spectrometry versus immunoassay drug testing in pain patients. *Pain Physician* 2010; 13:273-281.
- 150. Manchikanti L, Malla Y, Wargo BW, Cash KA, Pampati V, Damron KS, McManus CD, Brandon DE. Protocol for accuracy of point of care (POC) or in-office urine drug testing (immunoassay) in chronic pain patients: A prospective analysis of immunoassay and liquid chromatography tandem mass spectometry (LC/MS/MS). Pain Physician 2010; 13:E1-E22.
- McCarberg BH. A critical assessment of opioid treatment adherence using urine drug testing in chronic pain management. Postgrad Med 2011; 123:124-131.
- 152. Manchikanti L, Pampati V, Damron KS,

- Beyer CD, Barnhill RC, Fellows B. Prevalence of prescription drug abuse and dependency in patients with chronic pain in western Kentucky. *J KY Med Assoc* 2003; 101:511-517.
- 153. Manchikanti L, Manchukonda R, Pampati V, Damron KS. Evaluation of abuse of prescription and illicit drugs in chronic pain patients receiving shortacting (hydrocodone) or long-acting (methadone) opioids. Pain Physician 2005; 8:257-261.
- 154. Manchikanti L, Cash KA, Damron KS, Manchukonda R, Pampati V, McManus CD. Controlled substance abuse and illicit drug use in chronic pain patients: An evaluation of multiple variables. Pain Physician 2006; 9:215-226.
- 155. Ives TJ, Chelminski PR, Hammett-Stabler CA, Malone RM, Perhac JS, Potisek NM, Shilliday BB, DeWalt DA, Pignone MP. Predictors of opioid misuse in patients with chronic pain: A prospective cohort study. BMC Health Serv Res 2006; 6:46.
- 156. Manchikanti L, Pampati V, Damron KS, McManus CD. Evaluation of variables in illicit drug use: Does a controlled substance abuse screening tool identify illicit drug use? Pain Physician 2004; 7:71-75.
- 157. Manchikanti L, Manchukonda R, Damron KS, Brandon D, McManus CD, Cash KA. Does adherence monitoring reduce controlled substance abuse in chronic pain patients? *Pain Physician* 2006; 9:57-60.
- 158. Couto JE, Romney MC, Leider HL, Sharma S, Goldfarb NI. High rates of inappropriate drug use in the chronic pain population. *Popul Health Manage* 2009; 12:185-190.
- 159. Manchikanti L, Damron KS, McManus CD, Barnhill RC. Patterns of illicit drug use and opioid abuse in patients with chronic pain at initial evaluation: A prospective, observational study. Pain Physician 2004; 7:431-437.
- 160. Manchikanti L, Damron KS, Pampati V, McManus CD. Prevalence of illicit drug use among individuals with chronic pain in the Commonwealth of Kentucky: An evaluation of patterns and trends. J Ky Med Assoc 2005; 103:55-62.
- Vaglienti RM, Huber SJ, Noel KR, Johnstone RE. Misuse of prescribed controlled substances defined by urinalysis. W V Med J 2003; 99:67-70.
- 162. Michna E, Jamison RN, Pham LD, Ross EL, Janfaza D, Nedeljkovic SS, Narang S,

- Palombi D, Wasan AD. Urine toxicology screening among chronic pain patients on opioid therapy: Frequency and predictability of abnormal findings. *Clin J Pain* 2007; 23:173-179.
- 163. Manchikanti L, Manchukonda R, Pampati V, Damron KS, Brandon DE, Cash KA, McManus CD. Does random urine drug testing reduce illicit drug use in chronic pain patients receiving opioids? *Pain Physician* 2006; 9:123-129.
- 164. Katz NP, Sherburne S, Beach M, Rose RJ, Vielguth J, Bradley J, Fanciullo GJ. Behavioral monitoring and urine toxicology testing in patients receiving longterm opioid therapy. Anesth Analg 2003; 97:1097-1102.
- 165. Manchikanti L, Giordano J, Boswell MV, Fellows B, Manchukonda R, Pampati V. Psychological factors as predictors of opioid abuse and illicit drug use in chronic pain patients. J Opioid Manage 2007; 3:89-100.
- 166. Cone EJ, Caplan YH, Black DL, Robert T, Moser F. Urine drug testing of chronic pain patients: Licit and illicit drug patterns. J Anal Toxicol 2008; 32:530-543.
- 167. Manchikanti L, Damron KS, Beyer CD, Pampati V. A comparative evaluation of illicit drug use in patients with or without controlled substance abuse in interventional pain management. Pain Physician 2003; 6:281-285.
- 168. Manchikanti L, Pampati V, Damron KS, Beyer CD, Barnhill RC. Prevalence of illicit drug use in patients without controlled substance abuse in interventional pain management. *Pain Physician* 2003; 6:173-178.
- 169. Chelminski PR, Ives TJ, Felix KM, Prakken SD, Miller TM, Perhac JS, Malone RM, Bryant ME, DeWalt DA, Pignone MP. A primary care, multi-disciplinary disease management program for opioid-treated patients with chronic noncancer pain and a high burden of psychiatric comorbidity. BMC Health Serv Res 2005; 5:3.
- 170. Manchikanti L, Damron KS, Pampati V, McManus CD, Weaver SE. Prospective evaluation of patients with increasing opiate needs: Prescription opiate abuse and illicit drug use. Pain Physician 2004; 7:339-344.
- 171. Gilbert JW, Wheeler GR, Mick GE, Storey BB, Herder SL, Richardson GB, Watts E, Gyarteng-Dakwa K, Marino BS, Kenney CM, Siddiqi M, Broughton PG. Importance of urine drug testing in the treatment of chronic noncancer pain:

- Implications of recent Medicare policy changes in Kentucky. *Pain Physician* 2010; 13:167-186.
- 172. Manchikanti L, Malla Y, Wargo BW, Fellows B. Comparative evaluation of the accuracy of immunoassay with liquid chromatography tandem mass spectrometry (LC/MS/MS) of urine drug testing (UDT) opioids and illicit drugs in chronic pain patients. Pain Physician 2011; 14:175-187.
- 173. Manchikanti L, Malla Y, Wargo BW, Fellows B. Comparative evaluation of the accuracy of benzodiazepine testing in chronic pain patients utilizing immunoassay with liquid chromatography tandem mass spectrometry (LC/MS/MS) of urine drug testing. *Pain Physician* 2011; 14:259-270.
- 174. Pesce A, West C, West R, Crews B, Mikel C, Almazan P, Latyshev S, Rosenthal M, Horn P. Reference intervals: A novel approach to detect drug abuse in a pain patient population. J Opioid Manage 2010; 6:341-350.
- 175. Gilbert JW, Wheeler GR, Mick GE, Storey BB, Herder SL, Richardson GB, Watts E, Gyarteng-Dakwa K, Marino BS, Kenney CM, Siddiqi M, Broughton PG. Urine drug testing in the treatment of chronic noncancer pain in a Kentucky private neuroscience practice: The potential effect of Medicare benefit changes in Kentucky. Pain Physician 2010; 13:187-194.
- 176. Tormoehlen LM, Mowry JB, Bodle JD, Rusyniak DE. Increased adolescent opioid use and complications reported to a poison control center following the 2000 JCAHO pain initiative. Clin Toxicol (Phila) 2011; 49:492-498.
- 177. Hughes MA, Biggs JJ, Thiese MS, Graziano K, Robbins RB, Effiong AC. Recommended opioid prescribing practices for use in chronic non-malignant pain: A systematic review of treatment guidelines. J Manage Care Med 2011; 14:52-58.
- 178. Department of Veterans Affairs, Department of Defense. Va/DoD Clinical Practice Guideline for Management of Opioid Therapy for Chronic Pain, 2010.
 - www.healthquality.va.gov/index.asp
- 179. American College of Occupational and Environmental Medicine (ACOEM) Chronic Pain. In: Occupational Medicine Practice Guidelines: Evaluation and Management of Common Health Problems and Functional Recovery of Workers. Second Edition. American College of Occupational and Environmental Medicine Press, Elk Grove Village, 2008.

- 180. American Society of Anesthesiologists Task Force on Chronic Pain Management, American Society of Regional Anesthesia and Pain Medicine. Practice guidelines for chronic pain management: An updated report by the American Society of Anesthesiologists Task Force on Chronic Pain Management and the American Society of Regional Anesthesia and Pain Medicine. Anesthesiology 2010; 112:810-833.
- 181. Franklin GM, Mai J, Turner J, Sullivan M, Wickizer T, Fulton-Kehoe D. Bending the prescription opioid dosing and mortality curves: Impact of the Washington State opioid dosing guideline. Am J Ind Med 2012; 55:325-331.
- 182. Manchikanti L, Manchikanti KN, Pampati V, Cash KA. Prevalence of side effects of prolonged low or moderate dose opioid therapy with concomitant benzodiazepine and/or antidepressant therapy in chronic non-cancer pain. Pain Physician 2009; 12:259-267.
- 183. Manchikanti L, Boswell MV, Singh V, Benyamin RM, Fellows B, Abdi S, Buenaventura RM, Conn A, Datta S, Derby R, Falco FJE, Erhart S, Diwan S, Hayek SM, Helm S, Parr AT, Schultz DM, Smith HS, Wolfer LR, Hirsch JA. Comprehensive evidence-based guidelines for interventional techniques in the management of chronic spinal pain. Pain Physician 2009; 12:699-802.
- 184. Manchikanti L, Buenaventura RM, Manchikanti KN, Ruan X, Gupta S, Smith HS, Christo PJ, Ward SP. Effectiveness of therapeutic lumbar transforaminal epidural steroid injections in managing lumbar spinal pain. Pain Physician 2012; 15:E199-E245.
- 185. Manchikanti L, Singh V, Falco FJE, Cash KA, Pampati V. Evaluation of lumbar facet joint nerve blocks in managing chronic low back pain: A randomized, doubleblind, controlled trial with a 2-year follow-up. Int J Med Sci 2010; 7:124-135.
- 186. Manchikanti L, Singh V, Falco FJE, Cash KA, Fellows B. Comparative outcomes of a 2-year follow-up of cervical medial branch blocks in management of chronic neck pain: A randomized, double-blind controlled trial. *Pain Physician* 2010; 13:437-450.
- 187. Manchikanti L, Singh V, Falco FJE, Cash KA, Pampati V, Fellows B. Comparative effectiveness of a one-year follow-up of thoracic medial branch blocks in management of chronic thoracic pain: A randomized, double-blind active controlled trial. Pain Physician 2010; 13:535-548.

- 188. Manchikanti L, Cash KA, McManus CD, Pampati V, Smith HS. One year results of a randomized, double-blind, active controlled trial of fluoroscopic caudal epidural injections with or without steroids in managing chronic discogenic low back pain without disc herniation or radiculitis. Pain Physician 2011; 14:25-36.
- 189. Manchikanti L, Singh V, Cash KA, Pampati V, Damron KS, Boswell MV. A randomized, controlled, double-blind trial of fluoroscopic caudal epidural injections in the treatment of lumbar discherniation and radiculitis. Spine (Phila Pa 1976) 2011; 36:1897-1905.
- 190. Manchikanti L, Singh V, Cash KA, Pampati V, Datta S. Management of pain of post lumbar surgery syndrome: One-year results of a randomized, double double-blind, active controlled trial of fluoroscopic caudal epidural injections. Pain Physician 2010; 13:509-521.
- 191. Manchikanti L, Cash RA, McManus CD, Pampati V, Fellows B. Fluoroscopic caudal epidural injections with or without steroids in managing pain of lumbar spinal stenosis: One year results of randomized, double-blind, active-controlled trial. J Spinal Disord 2012; 25:226-234.
- 192. Simopoulos TT, Manchikanti L, Singh V, Gupta S, Hameed H, Diwan S, Cohen SP. A systematic evaluation of prevalence and diagnostic accuracy of sacroiliac joint interventions. *Pain Physician* 2012; 15:E305-E344.
- 193. Hansen H, Manchikanti L, Simopoulous TT, Christo PJ, Gupta S, Smith HS, Hameed H, Cohen SP. A systematic evaluation of the therapeutic effectiveness of sacroiliac joint interventions. *Pain Physi*cian 2012; 15:E247-E278.
- 194. Manchikanti L, Cash KA, McManus CD, Damron KS, Pampati V, Falco FJE. Lumbar interlaminar epidural injections in central spinal stenosis: Preliminary results of a randomized, double-blind, active control trial. Pain Physician 2012; 15:51-63.
- 195. Parr AT, Manchikanti L, Hameed H, Conn A, Manchikanti KN, Benyamin RM, Diwan S, Singh V, Abdi S. Caudal epidural injections in the management of chronic low back pain: A systematic appraisal of the literature. *Pain Physician* 2012; 15:E159-E198.
- 196. Manchikanti L, Cash KA, Pampati V, Wargo BW, Malla Y. The effectiveness of fluoroscopic cervical interlaminar epidural injections in managing chron-

- ic cervical disc herniation and radiculitis: Preliminary results of a randomized, double-blind, controlled trial. *Pain Physician* 2010; 13:223-236.
- 197. Manchikanti L, Malla Y, Cash KA, McManus CD, Pampati V. Fluoroscopic epidural injections in cervical spinal stenosis: Preliminary results of a randomized, double-blind, active control trial. Pain Physician 2012; 15:E59-E70.
- 198. Manchikanti L, Malla Y, Cash KA, McManus CD, Pampati V. Fluoroscopic cervical interlaminar epidural injections in managing chronic pain of cervical post-surgery syndrome: Preliminary results of a randomized, double-blind active control trial. *Pain Physician* 2012; 15:13-26.
- 199. Manchikanti L, Cash KA, McManus CD, Pampati V, Benyamin RM. A preliminary report of a randomized double-blind, active controlled trial of fluoroscopic thoracic interlaminar epidural injections in managing chronic thoracic pain. *Pain Physician* 2010; 13:E357-E369.
- 200. Manchikanti L, Cash KA, McManus CD, Pampati V, Singh V, Benyamin RM. The preliminary results of a comparative effectiveness evaluation of adhesiolysis and caudal epidural injections in managing chronic low back pain secondary to spinal stenosis: A randomized, equivalence controlled trial. Pain Physician 2009; 12:E341-E354.
- 201. Manchikanti L, Singh V, Cash KA, Pampati V, Datta S. A comparative effectiveness evaluation of percutaneous adhesiolysis and epidural steroid injections in managing lumbar post surgery syndrome: A randomized, equivalence controlled trial. Pain Physician 2009; 12:E355-E368.
- 202. Gourlay DL, Heit HA, Almahrezi A. Universal precautions in pain medicine: A rational approach to the treatment of chronic pain. *Pain Med* 2005; 6:107-112.
- Manchikanti L, Singh V, Pampati V, Boswell MF, Benyamin RM, Hirsch JA. Description of documentation in the management of chronic spinal pain. *Pain Physician* 2009: 12:E199-E224.
- 204. Manchikanti L, Benyamin RM. Documentation for evaluation and management services. In: Manchikanti L, Christo PJ, Trescot AM, Falco FJE (eds). Foundations of Pain Medicine and Interventional Pain Management: A Comprehensive Review. ASIPP Publishing, Paducah, KY, 2011, pp 455-470.
- 205. Manchikanti L, Singh V, Hirsch JA. Documentation for interventional tech-

- niques. In: Manchikanti L, Christo PJ, Trescot AM, Falco FJE (eds). Foundations of Pain Medicine and Interventional Pain Management: A Comprehensive Review. ASIPP Publishing, Paducah, KY, 2011, pp 471-486.
- 206. Manchikanti L, Helm S, Singh V, Benyamin RM, Datta S, Hayek S, Fellows B, Boswell MV. An algorithmic approach for clinical management of chronic spinal pain. *Pain Physician* 2009; 12:E225-E264.
- Turk DC, Swanson KS, Gatchel RJ. Predicting opioid misuse by chronic pain patients: A systematic review and literature synthesis. Clin J Pain 2008; 24:497-508.
- 208. Passik SD, Kirsh KL, Whitcomb L, Portenoy RK, Katz NP, Kleinman L, Dodd SL, Schein JR. A new tool to assess and document pain outcomes in chronic pain patients receiving opioid therapy. Clin Ther 2004; 26:552-561.
- 209. Passik SD, Kirsh KL, Whitcomb L, Schein JR, Kaplan MA, Dodd SL, Kleinman L, Katz NP, Portenoy RK. Monitoring outcomes during long-term opioid therapy for noncancer pain: Results with the Pain Assessment and Documentation Tool. J Opioid Mang 2005; 1:257-266.
- Butler SF, Budman SH, Fernandez KC, Houle B, Benoit C, Katz N, Jamison RN. Development and validation of the Current Opioid Misuse Measure. *Pain* 2007; 130:144-156.
- Atluri SL, Sudarshan G. Development of a screening tool to detect the risk of inappropriate prescription opioid use in patients with chronic pain. *Pain Physi*cian 2004; 7:333-338.
- 212. Manchikanti L, Singh V, Damron KS, Beyer CD, Pampati V. Screening for controlled substance abuse in interventional pain management settings: Evaluation of an assessment tool. *Pain Physi*cian 2003; 6:425-433.
- 213. Manchikanti L, Atluri S, Trescot AM, Giordano J. Monitoring opioid adherence in chronic pain patients: Tools, techniques, and utility. Pain Physician 2008; 11:S155-S180.
- 214. Wu SM, Compton P, Bolus R, Schieffer B, Pham Q, Baria A, Van Vort W, Davis F, Shekelle P, Naliboff BD. The addiction behaviors checklist: Validation of a new clinician-based measure of inappropriate opioid use in chronic pain. *J Pain Symptom Manage* 2006; 32:342-351.
- 215. Manchikanti L, Whitfield E, Pallone F. Evolution of the National All Sched-

- ules Prescription Electronic Reporting Act (NASPER): A public law for balancing treatment of pain and drug abuse and diversion. *Pain Physician* 2005; 8:335-347.
- Wang J, Christo PJ. The influence of prescription monitoring programs on chronic pain management. *Pain Physician* 2009; 12:507-515.
- 217. Gugelmann HM, Perrone J. Can prescription drug monitoring programs help limit opioid abuse? *JAMA* 2011; 306:2258-2259.
- Yokell MA, Green TC, Rich JD. Prescription drug monitoring programs. JAMA 2012; 307:912; author reply 912-913.
- Paulozzi LJ, Kilbourne EM, Desai HA. Prescription drug monitoring programs and death rates from drug overdose. Pain Med 2011; 12:747-754.
- 220. Peirce GL, Smith MJ, Abate MA, Halverson J. Doctor and pharmacy shopping for controlled substances. Med Care 2012 Mar 8. [Epub ahead of print]
- Kentucky State HB1. An act relating to controlled substances. Tuesday, April 24,
- 222. United States General Accounting Office. GAO-04-524T. Prescription Drugs, State Monitoring Programs May Help to Reduce Illegal Diversion. May 4, 2004. www.gao.gov/assets/120/110650.pdf
- 223. Reifler LM, Droz D, Bailey JE, Schnoll SH, Fant R, Dart RC, Bucher Bartelson B. Do prescription monitoring programs impact state trends in opioid abuse/misuse? *Pain Med* 2012; 13:434-442.
- 224. Prescription drug monitoring programs: A brief overview National Alliance for Model State Drug Laws (NAMS-DL), June 3, 2011.
 www.namsdl.org/documents/BriefOverviewPMPLaws-6-3-11.pdf
- Owen GT, Burton AW, Schade CM, Passick S. Urine drug testing: Current recommendations and best practices. Pain Physician 2012; 15:ES19-ES133.
- 226. Christo PJ, Manchikanti L, Ruan X, Bottros M, Hansen H, Solanki DR, Jordan AE, Colson J. Urine drug testing in chronic pain. *Pain Physician* 2011; 14:123-143.
- 227. Liebschutz JM, Saitz R, Weiss RD, Averbuch T, Schwartz S, Meltzer EC, Claggett-Borne E, Cabral H, Samet JH. Clinical factors associated with prescription drug use disorder in urban primary care patients with chronic pain. J Pain 2010; 11:1047-1055.

- 228. Levy S, Harris SK, Sherritt L, Angulo M, Knight JR. Drug testing of adolescents in ambulatory medicine: Physician practices and knowledge. Arch Pediatr Adolesc Med 2006; 160:146-150.
- 229. Pergolizzi J, Pappagallo M, Stauffer J, Gharibo C, Fortner N, de Jesus M, Brennan MJ, Richmond C, Hussey D. The role of urine drug testing for patients on opioid therapy. *Pain Pract* 2010; 10:497-507.
- Reisfield GM, Webb FJ, Bertholf RL, Sloan PA, Wilson GR. Family physicians' proficiency in urine drug test interpretation. J Opioid Manag 2007; 3:333-337.
- 231. Nafziger AN, Bertino JS. Utility and application of urine drug testing in chronic pain management with opioids. Clin J Pain 2009; 25:73-79.
- 232. Pesce A, West C, Rosenthal M, West R, Crews B, Mikel C, Almazan P, Latyshev S, Horn PS. Marijuana correlates with use of other illicit drugs in a pain patient population. *Pain Physician* 2010; 13:283-287.
- 233. West R, Pesce A, West C, Crews B, Mikel C, Almazan P, Rosenthal M, Latyshev S. Comparison of clonazepam compliance by measurement of urinary concentration by immunoassay and LC-MS/MS in pain management population. *Pain Physician* 2010; 13:71-78.
- 234. Tellioglu T. The use of urine drug testing to monitor patients receiving chronic opioid therapy for persistent pain conditions. Med Health R I 2008; 91:279-280, 282.
- 235. Manchikanti L, Singh V, Boswell MV. Interventional pain management at cross-roads: The perfect storm brewing for a new decade of challenges. *Pain Physician* 2010; 13:E111-E140.
- 236. Benyamin RM, Datta S, Falco FJE. A perfect storm in interventional pain management: Regulated, but unbalanced. *Pain Physician* 2010; 13:109-116.
- 237. CMS Manual System. Pub 100-04 Medicare claims processing, Transmittal 1884, Change Request 6657. Calendar Year (CY) 2010 Annual Update for Clinical Laboratory Fee Schedule and Laboratory Services Subject to Reasonable Charge Payment. December 23, 2009.
- 238. Centers for Medicare and Medicaid Services. (2009) Calendar year 2010. New Clinical Laboratory Fee Schedule Test Codes and Final Payment Determinations.
- 239. Collen M. Profit-driven drug testing.

] Pain Palliat Care Pharmacother 2012;

- 26:13-17.
- 240. Manchikanti L, Boswell MV, Singh V, Derby R, Fellows B, Falco FJE, Datta S, Smith HS, Hirsch JA. Comprehensive review of neurophysiologic basis and diagnostic interventions in managing chronic spinal pain. Pain Physician 2009; 12:E71-E120.
- 241. Manchikanti L, Singh V, Pampati V, Damron KS, Barnhill RC, Beyer CD, Cash KA. Evaluation of the relative contributions of various structures in chronic low back pain. *Pain Physician* 2001; 4:308-316.
- 242. Bogduk N. Low back pain. In: Clinical Anatomy of the Lumbar Spine and Sacrum. 4th edition. Churchill Livingstone, New York, 2005, pp 183-216.
- Bogduk N. Medical Management of Acute Cervical Radicular Pain: An Evidencebased Approach. 1st edition. Cambridge Press, Newcastle, 1999.
- 244. Bogduk N, Govind J. Medical Management of Acute Lumbar Radicular Pain: An Evidence-Based Approach. Cambridge Press, Newcastle 1999.
- 245. Rubinstein SM, Pool JJ, van Tulder MW, Riphagen II, de Vet HC. A systematic review of the diagnostic accuracy of provocative tests of the neck for diagnosing cervical radiculopathy. Eur Spine J 2007; 16:307-319.
- 246. Laslett M, McDonald B, Tropp H, Aprill CN, Oberg B. Agreement between diagnoses reached by clinical examination and available reference standards: A prospective study of 216 patients with lumbopelvic pain. BMC Musculoskelet Disord 2005; 6:28.
- 247. Petersen T, Olsen S, Laslett M, Thorsen H, Manniche C, Ekdahl C, Jacobsen S. Inter-tester reliability of a new diagnostic classification system for patients with non-specific low back pain. Aust J Physiother 2004; 50:85-94.
- 248. Laslett M, McDonald B, Aprill CN, Tropp H, Oberg B. Clinical predictors of screening lumbar zygapophyseal joint blocks: Development of clinical prediction rules. Spine J 2006; 6:370-379.
- Young S, Aprill C, Laslett M. Correlation of clinical examination characteristics with three sources of chronic low back pain. Spine J 2003; 3:460-465.
- Sandmark H, Nisell R. Validity of five common manual neck pain provoking tests. Scand J Rehabil Med 1995; 27:131-136.
- 251. Carragee EJ. Validity of self-reported

- history in patients with acute back or neck pain after motor vehicle accidents. *Spine J* 2008; 8:311-319.
- 252. Tong HC. Specificity of needle electromyography for lumbar radiculopathy in 55- to 79-yr-old subjects with low back pain and sciatica without stenosis. Am J Phys Med Rehabil 2011; 90:233-238.
- 253. Chiodo A, Haig AJ, Yamakawa KS, Quint D, Tong H, Choksi VR. Needle EMG has a lower false positive rate than MRI in asymptomatic older adults being evaluated for lumbar spinal stenosis. Clin Neurophysiol 2007; 118:751-756.
- 254. Haig AJ, Geisser ME, Tong HC, Yamakawa KS, Quint DJ, Hoff JT, Chiodo A, Miner JA, Phalke VV. Electromyographic and magnetic resonance imaging to predict lumbar stenosis, low-back pain, and no back symptoms. *J Bone Joint Surg Am* 2007; 89:358-366.
- 255. Haig AJ, Tong HC, Yamakawa KS, Quint DJ, Hoff JT, Chiodo A, Miner JA, Choksi VR, Geisser ME, Parres CM. Spinal stenosis, back pain, or no symptoms at all? A masked study comparing radiologic and electrodiagnostic diagnoses to the clinical impression. Arch Phys Med Rehabil 2006; 87:897-903.
- 256. Tong HC. Incremental ability of needle electromyography to detect radiculopathy in patients with radiating low back pain using different diagnostic criteria. Arch Phys Med Rehabil 2012 Mar 29. [Epub ahead of print]
- 257. Ackerman SJ, Steinberg EP, Bryan RN, BenDebba M, Long DM. Patient characteristics associated with diagnostic imaging evaluation of persistent low back problems. Spine (Phila Pa 1976) 1997; 22:1634-1640; discussion 1641.
- Rollins G. Rapid MRI no better than X-ray in the treatment of low back pain. Rep Med Guidel Outcomes Res 2003; 14:1, 6-7.
- 259. Boden SD, Swanson AL. An assessment of the early management of spine problems and appropriateness of diagnostic imaging utilization. Phys Med Rehabil Clin N Am 1998; 9:411-417, viii.
- 260. Jensen MC, Brant-Zawadzki MN, Obuchowski N, Modic MT, Malkasian D, Ross JS. Magnetic resonance imaging of the lumbar spine in people without back pain. N Engl J Med 1994; 331:69-73.
- 261. Powell MC, Wilson M, Szypryt P, Symonds EM, Worthington BS. Prevalence of lumbar disc degeneration observed by magnetic resonance in symptomless women. Lancet 1986; 2:1366-

- 1367.
- 262. Boden SD, Davis DO, Dina TS, Patronas NJ, Wiesel SW. Abnormal magnetic-resonance scans of the lumbar spine in asymptomatic subjects. A prospective investigation. J Bone Joint Surg Am 1990; 72:403-408.
- 263. Takatalo J, Karppinen J, Niinimäki J, Taimela S, Näyhä S, Järvelin MR, Kyllönen E, Tervonen O. Prevalence of degenerative imaging findings in lumbar magnetic resonance imaging among young adults. Spine (Phila Pa 1976) 2009; 34:1716-1721.
- 264. Okada E, Matsumoto M, Ichihara D, Chiba K, Toyama Y, Fujiwara H, Momoshima S, Nishiwaki Y, Hashimoto T, Ogawa J, Watanabe M, Takahata T. Aging of the cervical spine in healthy volunteers: A 10-year longitudinal magnetic resonance imaging study. Spine (Phila Pa 1976) 2009; 34:706-712.
- 265. Wood KB, Blair JM, Aepple DM, Schendel MJ, Garvey TA, Gundry CR, Heithoff KB. The natural history of asymptomatic thoracic disc herniations. *Spine (Phila Pa 1976)* 1997; 22:525-529; discussion 529-530.
- 266. Okada E, Matsumoto M, Fujiwara H, Toyama Y. Disc degeneration of cervical spine on MRI in patients with lumbar disc herniation: Comparison study with asymptomatic volunteers. *Eur Spine* J 2011; 20:585-591.
- 267. Lebow RL, Adogwa O, Parker SL, Sharma A, Cheng J, McGirt MJ. Asymptomatic same-site recurrent disc herniation after lumbar discectomy: Results of a prospective longitudinal study with 2-year serial imaging. Spine (Phila Pa 1976) 2011; 36:2147-2151.
- 268. Matsumoto M, Okada E, Ichihara D, Chiba K, Toyama Y, Fujiwara H, Momoshima S, Nishiwaki Y, Takahata T. Modic changes in the cervical spine: Prospective 10-year follow-up study in asymptomatic subjects. J Bone Joint Surg Br 2012; 94:678-683.
- 269. Matsumoto M, Okada E, Ichihara D, Chiba K, Toyama Y, Fujiwara H, Momoshima S, Nishiwaki Y, Hashimoto T, Inoue T, Watanabe M, Takahata T. Prospective ten-year follow-up study comparing patients with whiplash-associated disorders and asymptomatic subjects using magnetic resonance imaging. Spine (Phila Pa 1976) 2010; 35:1684-1690.
- 270. Manchikanti L, Glaser S, Wolfer L, Derby R, Cohen SP. Systematic review of lum-

- bar discography as a diagnostic test for chronic low back pain. *Pain Physician* 2009; 12:541-559.
- 271. Pampati S, Cash KA, Manchikanti L. Accuracy of diagnostic lumbar facet joint nerve blocks: A 2-year follow-up of 152 patients diagnosed with controlled diagnostic blocks. *Pain Physician* 2009; 12:855-866.
- 272. Manchikanti L, Pampati S, Cash KA. Making sense of the accuracy of diagnostic lumbar facet joint nerve blocks: An assessment of implications of 50% relief, 80% relief, single block or controlled diagnostic blocks. Pain Physician 2010; 13:133-143.
- 273. Carragee EJ, Tanner CM, Yang B, Brito JL, Truong T. False-positive findings on lumbar discography. Reliability of subjective concordance assessment during provocative disc injection. Spine (Phila Pa 1976) 1999; 24:2542-2547.
- 274. Wolfer L, Derby R, Lee JE, Lee SH. Systematic review of lumbar provocation discography in asymptomatic subjects with a meta-analysis of false-positive rates. Pain Physician 2008; 11:513-538.
- 275. Owens DK, Qaseem A, Chou R, Shekelle P; Clinical Guidelines Committee of the American College of Physicians. High-value, cost-conscious health care: Concepts for clinicians to evaluate the benefits harms, and costs of medical interventions. Ann Intern Med 2011; 154:174-180.
- 276. Chouteau WL, Annaswamy TM, Bierner SM, Elliott AC, Figueroa I. Interrater reliability of needle electromyographic findings in lumbar radiculopathy. Am J Phys Med Rehabil 2010; 89:561-569.
- 277. Qaseem A, Alguire P, Dallas P, Feinberg LE, Fitzgerald FT, Horwitch C, Humphrey L, LeBlond R, Moyer D, Wiese JG, Weinberger S. Appropriate use of screening and diagnostic tests to foster high-value, cost-conscious care. Ann Intern Med 2012; 156:147-149.
- 278. Summaries for patients. Radiology tests for patients with low back pain: Highvalue health care advice from the American College of Physicians. Ann Intern Med 2011; 154:136.
- 279. Chou R, Qaseem A, Snow V, Casey D, Cross JT Jr, Shekelle P, Owens DK; Clinical Efficacy Assessment Subcommittee of the American College of Physicians; American College of Physicians; American Pain Society Low Back Pain Guidelines Panel. Diagnosis and treatment of low back pain: A joint clinical practice guideline from the American College of

- Physicians and the American Pain Society. Ann Intern Med 2007; 147:478-491.
- 280. Chou R, Qaseem A, Owens DK, Shekelle P; Clinical Guidelines Committee of the American College of Physicians. Diagnostic imaging for low back pain: Advice for high-value health care from the American College of Physicians. Ann Intern Med 2011; 154:181-189.
- Andersen JC. Is immediate imaging important in managing low back pain? J Athl Train 2011; 46:99-102.
- 282. Weiner DK, Kim YS, Bonino P, Wang T. Low back pain in older adults: Are we utilizing healthcare resources wisely? Pain Med 2006; 7:143-150.
- 283. Friedman BW, Chilstrom M, Bijur PE, Gallagher EJ. Diagnostic testing and treatment of low back pain in United States emergency departments: A national perspective. Spine (Phila Pa 1976) 2010; 35:E1406-E1411.
- 284. Jarvik JG, Hollingworth W, Martin B, Emerson SS, Gray DT, Overman S, Robinson D, Staiger T, Wessbecher F, Sullivan SD, Kreuter W, Deyo RA. Rapid magnetic resonance imaging vs radiographs for patients with low back pain: A randomized controlled trial. *JAMA* 2003; 289:2810-2818.
- 285. Freeborn DK, Shye D, Mullooly JP, Eraker S, Romeo J. Primary care physicians' use of lumbar spine imaging tests: Effects of guidelines and practice pattern feedback. J Gen Intern Med 1997; 12:619-625.
- Wilson IB, Dukes K, Greenfield S, Kaplan S, Hillman B. Patients' role in the use of radiology testing for common office practice complaints. Arch Intern Med 2001; 161:256-263.
- 287. Weishaupt D, Zanetti M, Hodler J, Boos N. MR imaging of the lumbar spine: Prevalence of intervertebral disk extrusion and sequestration, nerve root compression, end plate abnormalities, and osteoarthritis of the facet joints in asymptomatic volunteers. Radiology 1998; 209:661-666.
- 288. Boos N, Semmer N, Elfering A, Schade V, Gal I, Zanetti M, Kissling R, Buchegger N, Hodler J, Main CJ. Natural history of individuals with asymptomatic disc abnormalities in magnetic resonance imaging: Predictors of low back painrelated medical consultation and work incapacity. Spine (Phila Pa 1976) 2000; 25:1484-1492.
- 289. Quiroz-Moreno R, Lezama-Suárez G, Gómez-Jiménez C. Disc alterations of lumbar spine on magnetic resonance

- images in asymptomatic workers. Rev Med Inst Mex Seguro Soc 2008; 46:185-190.
- 290. Bouche KG, Vanovermeire O, Stevens VK, Coorevits PL, Caemaert JJ, Cambier DC, Verstraete K, Vanderstraeten GG, Danneels LA. Computed tomographic analysis of the quality of trunk muscles in asymptomatic and symptomatic lumbar discectomy patients. BMC Musculoskelet Disord 2011; 12:65.
- 291. Yu QY, Yang CR, Yu LT. Imaging study of lumbar intervertebral disc herniation and asymptomatic lumbar intervertebral disc herniation. Zhongguo Gu Shang 2009; 22:279-282.
- 292. Manchikanti L, Giordano J, Fellows B, Hirsch JA. Placebo and nocebo in interventional pain management: A friend or a foe or simply foes? *Pain Physician* 2011; 14:E157-E175.
- 293. Franklin GM, Rahman EA, Turner JA, Daniell WE, Fulton-Kehoe D. Opioid use for chronic low back pain: A prospective, population-based study among injured workers in Washington State, 2002-2005. Clin J Pain 2009; 25:743-751.
- 294. Becker N, Sjogren P, Bech P, Olsen AK, Eriksen J. Treatment outcome of chronic non-malignant pain patients managed in a Danish multidisciplinary pain centre compared to general practice: A randomised controlled trial. Pain 2000; 84:203-211.
- 295. Gross DP, Stephens B, Bhambhani Y, Haykowsky M, Bostick GP, Rashiq S. Opioid prescriptions in Canadian workers' compensation claimants prescription trends and associations between early prescription and future recovery. Spine (Phila Pa 1976) 2009; 34:525-531.
- Ballantyne JC, Mao J. Opioid therapy for chronic pain. N Engl J Med 2003; 349:1943-1953.
- Farrar JT. What is clinically meaningful: Outcome measures in pain clinical trials. Clin J Pain 2000; 16:S106-S112.
- 298. Salaffi F, Stancati A, Silvestri CA, Ciapetti A, Grassi W. Minimal clinically important changes in chronic musculoskeletal pain intensity measured on a numerical rating scale. Eur J Pain 2004; 8:283-291.
- 299. Manchikanti L, Hirsch JA, Smith HS. Evidence-based medicine, systematic reviews, and guidelines in interventional pain management: Part 2: Randomized controlled trials. *Pain Physician* 2008; 11:717-773.
- 300. Manchikanti L, Benyamin RM, Helm S, Hirsch JA. Evidence-based medicine,

- systematic reviews, and guidelines in interventional pain management: Part 3: Systematic reviews and meta-analysis of randomized trials. *Pain Physician* 2009; 12:35-72.
- 301. Bombardier C. Outcome assessments in the evaluation of treatment of spinal disorders: Summary and general recommendations. Spine (Phila Pa 1976) 2000; 25:3100-3103.
- 302. Hagg O, Fritzell P, Nordwall A. The clinical importance of changes in outcome scores after treatment for chronic low back pain. Eur Spine J 2003; 12:12-20.
- 303. Noble M, Treadwell JR, Tregear SJ, Coates VH, Wiffen PJ, Akafomo C, Schoelles KM. Long-term opioid management for chronic noncancer pain. Cochrane Database Syst Rev 2010; 1:CD006605.
- 304. Chapman CR, Lipschitz DL, Angst MS, Chou R, Denisco RC, Donaldson GW, Fine PG, Foley KM, Gallagher RM, Gilson AM, Haddox JD, Horn SD, Inturrisi CE, Jick SS, Lipman AG, Loeser JD, Noble M, Porter L, Rowbotham MC, Schoelles KM, Turk DC, Volinn E, Von Korff MR, Webster LR, Weisner CM. Opioid pharmacotherapy for chronic non-cancer pain in the United States: a research guideline for developing an evidence-base. J Pain 2010; 11:807-829.
- Cepeda MS, Camargo F, Zea CLV. Tramadol for osteoarthritis. Cochrane Database Syst Rev 2006; 3:CD005522.
- Deshpande A, Furlan A, Mailis-Gagnon A, Atlas S, Turk D. Opioids for chronic low back pain (review). Cochrane Database Syst Rev 2007; 3:CD004959.
- Cepeda MS, Camargo F, Zea C, Valencia L. Tramadol for osteoarthritis: A systematic review and metaanalysis. J Rheumatol 2007; 34:543-555.
- 308. Sandoval JA, Furlan AD, Mailis-Gagnon AM. Oral methadone for chronic noncancer pain: A systemic literature review of reasons for administration, prescription patterns, effectiveness, and side effects. Clin J Pain 2005; 21:503-512.
- 309. King S, Forbes K, Hanks GW, Ferro CJ, Chambers EJ. A systematic review of the use of opioid medication for those with moderate to severe cancer pain and renal impairment: A European Palliative Care Research Collaborative opioid guidelines project. *Palliat Med* 2011; 25:525-552.
- 310. Chan BK, Tam LK, Wat CY, Chung YF, Tsui SL, Cheung CW. Opioids in chronic non-cancer pain. Expert Opin Pharmaco-

- ther 2011; 12:705-720.
- Chou R. What we still don't know about treating chronic noncancer pain with opioids. CMAJ 2010; 182:881-882.
- 312. American Geriatrics Society Panel on the Pharmacological Management of Persistent Pain in Older Persons. Pharmacological management of persistent pain in older persons. J Am Geriatr Soc 2009; 57:1331-1346.
- Chou R, Carson S. Drug Class Review on Long-Acting Opioid Analgesics. Oregon Evidence-based Practice Center. April 2008.
 - http://health.utah.gov/medicaid/pharmacy/documents/files/University%20 of%20Utah%20Drug%20Information%20Service%20Opioid%20Information/Opioids_Final_Report_Update. pdf
- Nicholson B. Benefits of extended-release opioid analgesic formulations in the treatment of chronic pain. Pain Pract 2009; 9:71-81.
- 315. Pergolizzi J, Böger RH, Budd K, Dahan A, Erdine S, Hans G, Kress HG, Langford R, Likar R, Raffa RB, Sacerdote P. Opioids and the management of chronic severe pain in the elderly: Consensus statement of an International Expert Panel with focus on the six clinically most often used World Health Organization Step III opioids (buprenorphine, fentanyl, hydromorphone, methadone, morphine, oxycodone). Pain Pract 2008; 8:287-313.
- Saper JR, Lake AE 3rd. Continuous opioid therapy (COT) is rarely advisable for refractory chronic daily headache: Limited efficacy, risks, and proposed guidelines. Headache 2008; 48:838-849.
- 317. Smith HS. Opioids and neuropathic pain. Pain Physician 2012; 15:ES93-ES110.
- Eisenberg E, McNicol E, Carr DB. Opioids for neuropathic pain (review).
 Cochrane Database Syst Rev 2006, 3:CD006146.
- Eisenberg E, McNicol ED, Carr DB. Efficacy and safety of opioid agonists in the treatment of neuropathic pain of non-malignant origin: Systematic review and meta-analysis of randomized controlled trials. JAMA 2005; 293:3043-3052.
- 320. Everett CR, Novoseletsky D, Cole S, Frank J, Remillard C, Patel RK. Informed consent in interventional spine procedures: How much do patients understand? Pain Physician 2005; 8:251-255.
- 321. Manubay JM, Muchow C, Sullivan MA.

- Prescription drug abuse: Epidemiology, regulatory issues, chronic pain management with narcotic analgesics. *Prim Care* 2011; 38:71-90, vi.
- 322. Cheatle MD, Savage SR. Informed consent in opioid therapy: A potential obligation and opportunity. J Pain Symptom Manage 2012. [Epub ahead of print]
- 323. Starrels JL, Becker WC, Alford DP, Kapoor A, Williams AR, Turner BJ. Systematic review: Treatment agreements and urine drug testing to reduce opioid misuse in patients with chronic pain. *Ann Intern Med* 2010; 152:712-720.
- 324. Kirsh KL, Fishman SM. Multimodal approaches to optimize outcomes of chronic opioid therapy in the management of chronic pain. *Pain Med* 2011; 12:S1-S11.
- Arnold RM, Han PK, Seltzer D. Opioid contracts in chronic nonmalignant pain management: Objectives and uncertainties. Am J Med 2006; 119:292-296.
- 326. Fishman SM, Wilsey B, Yang J, Reisfield GM, Bandman TB, Borsook D. Adherence monitoring and drug surveillance in chronic opioid therapy. J Pain Symptom Manage 2000; 20:293-307.
- 327. Fishman SM, Mahajan G, Jung SW, Wilsey BL. The trilateral opioid contract. Bridging the pain clinic and the primary care physician through the opioid contract. J Pain Symptom Manage 2002; 24:335-344.
- 328. Korff M V, Saunders K, Thomas Ray G, Bourdreau D, Campbell C, Merrill J, Sullivan MD, Rutter CM, Silverberg MJ, Banta-Green C, Weisner C. De facto long-term opioid therapy for noncancer pain. Clin J Pain 2008; 24:521-527.
- Højsted J, Sjøgren P. Addiction to opioids in chronic pain patients: A literature review. Eur J Pain 2007; 11:490-518.
- Passik SD, Kirsh KL. The need to identify predictors of aberrant drug-related behavior and addiction in patients being treated with opioids for pain. *Pain Med* 2003; 4:186-189.
- Moore RA, McQuay HJ. Prevalence of opioid adverse events in chronic nonmalignant pain: Systematic review of randomised trials of oral opioids. Arthritis Res Ther 2005; 7:R1046-R1051.
- 332. Akbik H, Butler SF, Budman SH, Fernandez K, Katz NP, Jamison RN. Validation and clinical application of the Screener and Opioid Assessment for Patients with Pain (SOAPP). J Pain Symptom Manage 2006; 32:287-293.

www.painphysicianjournal.com S111

- 333. Holmes CP, Gatchel RJ, Adams LL, Stowell AW, Hatten A, Noe C, Lou L. An opioid screening instrument: Long-term evaluation of the utility of the pain medication questionnaire. *Pain Pract* 2006; 6:74-88.
- 334. Compton PA, Wu SM, Schieffer B, Pham Q, Naliboff BD. Introduction of a self-report version of the Prescription Drug Use Questionnaire and relationship to medication agreement noncompliance. J Pain Symptom Manage 2008; 36:383-395.
- 335. Belgrade MJ, Schamber CD, Lindgren BR. The DIRE score: Predicting outcomes of opioid prescribing for chronic pain. J Pain 2006; 7:671-681.
- 336. Ramírez-Maestre C, Esteve R, López AE. The path to capacity: Resilience and spinal chronic pain. Spine (Phila Pa 1976) 2012; 37:E251-E258.
- 337. Smith BW, Tooley EM, Montague EQ, Robinson AE, Cosper CJ, Mullins PG. The role of resilience and purpose in life in habituation to heat and cold pain. J Pain 2009; 10:493-500.
- Haddadi P, Besharat MA. Resilience, vulnerability and mental health. Procedia–S + BS 2010; 5:639-642.
- 339. Davydov DM, Steward R, Ritchie K, Chaudieu I. Resilience and mental health. Clin Psychol Rev 2010; 30:479-495.
- 340. Scheiderman N, Ironson G, Siegel SD. Stress and health: Psychological, behavioral, and biological determinants. *Annu Rev Clin Psychol* 2005; 1:607-628.
- Stanton AL, Revenson TA, Tennen H. Health psychology: Psychological adjustment to chronic disease. Annu Rev Psychol 2007; 58:565-592.
- 342. Skinner EA, Zimmer-Gembeck MJ. The development of coping. Annu Rev Psychol 2007; 58:119-144.
- Taylor SE, Stanton AL. Coping resources, coping processes, and mental health.
 Annu Rev Clin Psychol 2007; 3:377-401.
- 344. Bonanno GA. Loss, trauma, and human resilience: Have we underestimated the human capacity to thrive after extremely aversive events? Am Psychol 2004; 59:20-28.
- 345. U.S. Food and Drug Administration. Questions and Answers about Oral Prescription Acetaminophen Products to be Limited to 325 mg Per Dosage Unit. www.fda.gov/Drugs/DrugSafety/InformationbyDrugClass/ucm239871.htm
- 346. Amar PJ, Schiff ER. Acetaminophen

- safety and hepatotoxicity--where do we go from here? Expert Opin Drug Saf 2007; 6:341-355.
- 347. Krenzelok EP. The FDA Acetaminophen Advisory Committee Meeting what is the future of acetaminophen in the United States? The perspective of a committee member. Clin Toxicol (Phila) 2009; 47:784-789.
- Arundel C, Lewis JH. Drug-induced liver disease in 2006. Curr Opin Gastroenterol 2007; 23:244-254.
- 349. Schneider U, Bevilacqua C, Jacobs R, Karst M, Dietrich DE, Becker H, Müller-Vahl KR, Seeland I, Gielsdorf D, Schedlowski M, Emrich HM. Effects of fentanyl and low doses of alcohol on neuropsychological performance in healthy subjects. Neuropsychobiology 1999; 39:38-43.
- 350. Hale M, Speight K, Harsanyi Z, Iwan T, Slagle N, Lacouture P, Darke A. Efficacy of 12 hourly controlled-release codeine compared with as required dosing of acetaminophen plus codeine in patients with chronic low back pain. Pain Res Manag 1997; 2:33-38.
- Leung SY. Benzodiazepines, opioids and driving: An overview of the experimental research. Drug Alcohol Rev 2011; 30:281-286.
- 352. Puntillo K, Casella V, Reid M. Opioid and benzodiazepine tolerance and dependence: Application of theory to critical care practice. Heart Lung 1997; 26:317-324.
- 353. Nowell PD, Mazumdar S, Buysse DJ, Dew MA, Reynolds CF 3rd, Kupfer DJ. Benzodiazepines and zolpidem for chronic insomnia: A meta-analysis of treatment efficacy. JAMA 1997; 278:2170-2177.
- 354. Young CC, Prielipp RC. Benzodiazepines in the intensive care unit. *Crit Care Clin* 2001; 17:843-862.
- 355. Ducharme C, Carnevale FA, Clermont MS, Shea S. A prospective study of adverse reactions to the weaning of opioids and benzodiazepines among critically ill children. *Intensive Crit Care Nurs* 2005; 21:179-186.
- 356. Lavie E, Fatséas M, Denis C, Auriacombe M. Benzodiazepine use among opiate-dependent subjects in buprenorphine maintenance treatment: Correlates of use, abuse and dependence. Drug Alcohol Depend 2009; 99:338-344.
- 357. Skurtveit S, Furu K, Bramness J, Selmer R, Tverdal A. Benzodiazepines predict use of opioids--a follow-up study of 17,074 men and women. Pain Med 2010;

- 11:805-814.
- Currow DC, Abernethy AP. Potential opioid-sparing effect of regular benzodiazepines in dyspnea: Longer duration of studies needed. J Pain Symptom Manage 2010; 40:E1-E2.
- 359. Guasti L, Marino F, Cosentino M, Cimpanelli M, Rasini E, Piantanida E, Vanoli P, De Palma D, Crespi C, Klersy C, Maroni L, Loraschi A, Colombo C, Simoni C, Bartalena L, Lecchini S, Grandi AM, Venco A. Pain perception, blood pressure levels, and peripheral benzodiazepine receptors in patients followed for differentiated thyroid carcinoma: A longitudinal study in hypothyroidism and during hormone treatment. Clin J Pain 2007; 23:518-523.
- 360. Caldwell JR, Hale ME, Boyd RE, Hague JM, Iwan T, Shi M, Lacouture PG. Treatment of osteoarthritis pain with controlled release oxycodone or fixed combination oxycodone plus acetaminophen added to nonsteroidal antiinflammatory drugs a double blind, randomized, multicenter, placebo controlled trial. J Rheumatol 1999; 26:862-869.
- 361. Ayonrinde OT, Bridge DT. The rediscovery of methadone for cancer pain management. *Med J Aust* 2000; 173:536-540.
- 362. Rigg KK, March SJ, Inciardi JA. Prescription drug abuse & diversion: Role of the pain clinic. J Drug Issues 2010; 40:681-702.
- 363. Rome JD, Townsend CO, Bruce BK, Sletten CD, Luedtke CA, Hodgson JE. Chronic noncancer pain rehabilitation with opioid withdrawal: Comparison of treatment outcomes based on opioid use status at admission. Mayo Clinic Proceedings 2004; 79:759-768.
- 364. Paulozzi LJ, Kilbourne EM, Shah NG, Nolte KB, Desai HA, Landen MG, Harvey W, Loring LD. A history of being prescribed controlled substances and risk of drug overdose death. *Pain Med* 2012; 13:87-95.
- 365. Gomes T, Juurlink DN, Dhalla IA, Mailis-Gagnon A, Paterson JM, Mamdani MM. Trends in opioid use and dosing among socio-economically disadvantaged patients. Open Med 2011; 5:E13-E22.
- Braden JB, Russo J, Fan MY, Martin BC, DeVries A, Sullivan MD. Emergency department visits among recipients of chronic opioid therapy. Arch Intern Med 2010; 170:1425-1432.
- 367. Webster BS, Verma SK, Gatchel RJ. Relationship between early opioid prescribing for acute occupational low back pain

- and disability duration, medical costs, subsequent surgery and late opioid use. Spine (Phila Pa 1976) 2007; 32:2127-2132.
- 368. Franklin GM, Stover BD, Turner JA, Fulton-Kehoe D, Wickizer TM, Disability Risk Identification Study Cohort. Early opioid prescription and subsequent disability among workers with back injuries: The Disability Risk Identification Study Cohort. Spine (Phila Pa 1976) 2008; 33:199-204.
- 369. Pascual ML, Fleming RR, Gana TJ, Vorsanger GJ. Open-label study of the safety and effectiveness of long-term therapy with extended-release tramadol in the management of chronic nonmalignant pain. Curr Med Res Opin 2007; 23:2531-2542.
- 370. Huse E, Larbig W, Flor H, Birbaumer N. The effect of opioids on phantom limb pain and cortical reorganization. *Pain* 2001; 90:47-55.
- Webster LR, Choi Y, Desai H, Webster L, Grant BJ. Sleep-disordered breathing and chronic opioid therapy. *Pain Med* 2008; 9:425-432.
- 372. Alattar MA, Scharf SM. Opioid-associated central sleep apnea: A case series. Sleep Breath 2009; 13:201-206.
- 373. Baron MJ, McDonald PW. Significant pain reduction in chronic pain patients after detoxification from high-dose opioids. J Opioid Manag 2006; 2:277-282.
- 374. Miller NS, Swiney T, Barkin RL. Effects of opioid prescription medication dependence and detoxification on pain perceptions and self-reports. Am J Ther 2006; 13:436-444.
- 375. Crisostomo RA, Schmidt JE, Hooten WM, Kerkvliet JL, Townsend CO, Bruce BK. Withdrawal of analgesic medication for chronic low-back pain patients: improvement in outcomes of multidisciplinary rehabilitation regardless of surgical history. Am J Phys Med Rehabil 2008; 87:527-536.
- 376. Hall AJ, Logan JE, Toblin RL, Kaplan JA, Kraner JC, Bixler D, Crosby AE, Paulozzi LJ. Patterns of abuse among unintentional pharmaceutical overdose fatalities. JAMA 2008; 300:2613-2620.
- 377. Cicero TJ, Wong G, Tian Y, Lynskey M, Todorov A, Isenberg K. Co-morbidity and utilization of medical services by pain patients receiving opioid medications: Data from an insurance claims database. *Pain* 2009; 144:20-27.
- 378. Lavin R, Park J. Depressive symptoms in community-dwelling older adults re-

- ceiving opioid therapy for chronic pain.

 J Opioid Manag 2011; 7:309-319.
- Kidner CL, Mayer TG, Gatchel RJ. Higher opioid doses predict poorer functional outcome in patients with chronic disabling occupational musculoskeletal disorders. J Bone Joint Surg Am 2009; 91:919-927.
- 380. Fillingim RB, Doleys DM, Edwards RR, Lowery D. Clinical characteristics of chronic back pain as a function of gender and oral opioid use. Spine (Phila Pa 1976) 2003; 28:143-150.
- 381. Mahmud MA, Webster BS, Courtney TK, Matz S, Tacci JA, Christiani DC. Clinical management and the duration of disability for work-related low back pain. J Occup Environ Med 2000; 42:1178-1187.
- 382. Rhee Y, Taitel MS, Walker DR, Lau DT. Narcotic drug use among patients with lower back pain in employer health plans: A retrospective analysis of risk factors and health care services. Clin Ther 2007; 29:2603-2612.
- 383. Volinn E, Fargo JD, Fine PG. Opioid therapy for nonspecific low back pain and the outcome of chronic work loss. *Pain* 2009; 142:194-201.
- 384. Cifuentes M, Webster B, Genevay S, Pransky G. The course of opioid prescribing for a new episode of disabling low back pain: Opioid features and dose escalation. *Pain* 2010; 151:22-29.
- 385. Webster BS, Cifuentes M, Verma S, Pransky G. Geographic variation in opioid prescribing for acute, work-related, low back pain and associated factors: A multilevel analysis. Am J Ind Med 2009; 52:162-171.
- 386. Stover BD, Turner JA, Franklin G, Gluck JV, Fulton-Kehoe D, Sheppard L, Wickizer TM, Kaufman J, Egan K. Factors associated with early opioid prescription among workers with low back injuries. J Pain 2006; 7:718-725.
- 387. White AG, Birnbaum HG, Mareva MN, Daher M, Vallow S, Schein J, Katz N. Direct costs of opioid abuse in an insured population in the United States. *J Manag Care Pharm* 2005; 11:469-479.
- Who bears responsibility for the premature adoption of opioids as a treatment standard? The Back Letter 2011; 26:46.
- 389. Fishbain DA, Rosomoff HL, Rosomoff RS. Drug abuse, dependence, and addiction in chronic pain patients. Clin J Pain 1992; 8:77-85.
- 390. Keeping Radiation Exposures and Doses "As Low as Reasonably Achievable (ALARA)." G-129, Revision 1. Canadian

- Nuclear Safety Commission. October 2004.
- http://nuclearsafety.gc.ca/pubs_catalogue/ uploads/G129rev1_e.pdf
- 391. National Council on Radiation Protection and Measurements. Implementation of the Principle of as Low as Reasonable Achievable (ALARA) for Medical and Dental Personnel. NCRP Report no. 107. Bethesda, MD, NCRP, 1990.
- Manchikanti L, Cash KA, Moss TL, Pampati V. Effectiveness of protective measures in reducing risk of radiation exposure in interventional pain management: A prospective evaluation. *Pain Physician* 2003; 6:301-305.
- 393. Manchikanti L, Cash KA, Moss TL, Rivera JJ, Pampati V. Risk of whole body radiation exposure and protective measures in fluoroscopically guided interventional techniques: A prospective evaluation. BMC Anesthesiol 2003; 3:2.
- 394. Manchikanti L, Cash KA, Moss TL, Pampati V. Radiation exposure to the physician in interventional pain management. Pain Physician 2002; 5:385-393.
- 395. Falco FJE, Onyewu O, Husain S. Radiology. In: Manchikanti L, Christo PJ, Trescot AM, Falco FJE (eds). Foundations of Pain Medicine and Interventional Pain Management: A Comprehensive Review. ASIPP Publishing, Paducah, KY, 2011, pp 307-318.
- 396. Falco FJE, Onyewu O, Husain S. Fluoroscopy. In: Manchikanti L, Christo PJ, Trescot AM, Falco FJE (eds). Foundations of Pain Medicine and Interventional Pain Management: A Comprehensive Review. ASIPP Publishing, Paducah, KY, 2011, pp 319-332.
- 397. Shahabi S. Radiation safety/protection and health physics. In: Dowd SB, Tilson ER (Eds). Practical Radiation Protection and Applied Radiobiology. 2nd ed. Saunders, Philadelphia, 1999, pp 167-196.
- Axelsson B. Optimisation in fluoroscopy [commentary]. Biomed Imaging Interv J 2007; 3:E47.
- 399. Wininger KL, Deshpande KK. Radiation exposure during SCS mapping: A new data set [poster/abstract]. North American Neuromodulation Society. Dec. 3-6, 2009.
- 400. Zhou Y, Singh N, Abdi S, Wu J, Crawford J, Furgang FA. Fluoroscopy radiation safety for spine interventional pain procedures in university teaching hospitals. *Pain Physician* 2005; 8:49-53.
- 401. Botwin KP, Freeman ED, Gruber RD, Torres-Rames FM, Bouchtas CG, Sanel-

- li JT, Hanna AF. Radiation exposure to the physician performing fluoroscopically guided caudal epidural steroid injections. *Pain Physician* 2001; 4:343-348.
- 402. Wininger KL, Deshpande KK, Deshpande KK. Radiation exposure in percutaneous spinal cord stimulation mapping: A preliminary report. *Pain Physician* 2010; 13:7-18.
- Preston KL, Jasinski DR, Testa M. Abuse potential and pharmacological comparison of tramadol and morphine. Drug Alcohol Depend 1991; 27:7-17.
- 404. Cicero TJ, Inciardi JA, Adams EH, Geller A, Senay EC, Woody GE, Woody GE, Muñoz A. Rates of abuse of tramadol remain unchanged with the introduction of new branded and generic products: Results of an abuse monitoring system, 1994-2004. Pharmacoepidemiol Drug Saf 2005; 14:851-859.
- 405. Dasgupta N, Kramer ED, Zalman MA, Carino S Jr, Smith MY, Haddox JD, Wright C 4th. Association between nonmedical and prescriptive usage of opioids. Drug Alcohol Depend 2006; 82:135-142.
- 406. Lamb RJ, Preston KL, Schindler CW, Meisch RA, Davis F, Katz JL, Henningfield JE, Goldberg SR. The reinforcing and subjective effects of morphine in post-addicts: A dose-response study. J Pharmacol Exp Ther 1991; 259:1165-1173.
- 407. Butler SF, Benoit C, Budman SH, Fernandez KC, McCormick C, Venuti SW, Katz N. Development and validation of an Opioid Attractiveness Scale: A novel measure of the attractiveness of opioid products to potential abusers. Harm Reduct J 2006; 3:5.
- 408. Cicero TJ, Dart RC, Inciardi JA, Woody GE, Schnoll S, Munoz A. The development of a comprehensive risk-management program for prescription opioid analgesics: Researched abuse, diversion and addiction-related surveillance (RA-DARS). Pain Med 2007; 8:157-170.
- 409. Zacny JP, Gutierrez S. Characterizing the subjective, psychomotor, and physiological effects of oral oxycodone in nondrug-abusing volunteers. Psychopharmacology (Berl) 2003; 170:242-254.
- 410. Zacny JP, Lichtor SA. Within-subject comparison of the psychopharmacological profiles of oral oxycodone and oral morphine in non-drug-abusing volunteers. Psychopharmacology (Berl) 2007; 196:105-116.
- 411. Walsh SL, Nuzzo PA, Lofwall MR, Holtman JR, Jr. The relative abuse liability of

- oral oxycodone, hydrocodone and hydromorphone assessed in prescription opioid abusers. *Drug Alcohol Depend* 2008; 98:191-202.
- 412. Peterson GM, Randall CT, Paterson J. Plasma levels of morphine and morphine glucuronides in the treatment of cancer pain: Relationship to renal function and route of administration. Eur J Clin Pharmacol 1990; 38:121-124.
- 413. Zacny JP, Lichtor JL, Zaragoza JG, de Wit H. Subjective and behavioral responses to intravenous fentanyl in healthy volunteers. Psychopharmacology (Berl) 1992; 107:319-326.
- 414. Martin TL, Woodall KL, McLellan BA. Fentanyl-related deaths in Ontario, Canada: Toxicological findings and circumstances of death in 112 cases (2002-2004). J Anal Toxicol 2006; 30:603-610.
- Fodale V, Mafrica F, Santamaria LB, Coleman JJ. Killer fentanyl: Is the fear justified? Expert Opin Drug Saf 2008; 7:213-217.
- Food and Drug Administration. 2007 Public Health Advisories.
 www.fda.gov/Drugs/DrugSafety/Publi
 - www.fda.gov/Drugs/DrugSafety/PublicHealthAdvisories/ucmo51192.htm
- 417. United States Food and Drug Administration. Safety warnings regarding use of fentanyl transdermal (skin) patches, 7/15/2005. www.fda.gov/Drugs/Drug-Safety/PostmarketDrugSafetyInformationforPatientsandProviders/DrugSafetyInformationforHeathcareProfessionals/PublicHealthAdvisories/ucmo51739.
- Tyndale RF, Droll KP, Sellers EM. Genetically deficient CYP2D6 metabolism provides protection against oral opiate dependence. Pharmacogenetics 1997; 7:375-379.
- 419. Romach MK, Otton SV, Somer G, Tyndale RF, Sellers EM. Cytochrome P450 2D6 and treatment of codeine dependence. J Clin Psychopharmacol 2000; 20:43-45.
- 420. Howard LA, Sellers EM, Tyndale RF. The role of pharmacogenetically-variable cytochrome P450 enzymes in drug abuse and dependence. *Pharmacogenomics* 2002; 3:185-99.
- 421. Reynolds KK, Ramey-Hartung B, Jortani SA. The value of CYP2D6 and OPRM1 pharmacogenetic testing for opioid therapy. Clin Lab Med 2008; 28:581-598.
- Sims SA, Snow LA, Porucznik CA. Surveillance of methadone-related adverse drug events using multiple public health data sources. J Biomed Inform

- 2007; 40:382-389.
- 423. Jamison RN, Raymond SA, Slawsby EA, Nedeljkovic SS, Katz NP. Opioid therapy for chronic noncancer back pain. A randomized prospective study. *Spine (Phila Pa 1976)* 1998; 23:2591-2600.
- 424. Gostick N, Allen J, Cranfield R, Currie J, Grillage M, Hildebrand PJ, James I. A comparison of the efficacy and adverse effects of controlled release dihydrocodeine and immediate release dihydrocodeine in the treatment of pain in osteoarthritis and chronic back pain. In: Twycross RG (ed). The Edinburgh Symposium on Pain Control and Medical Education. Royal Society of Medicine Pr, London, 1989, pp 137-143.
- 425. Hale ME, Fleischmann R, Salzman R, Wild J, Iwan T, Swanton RE, Kaiko RF, Lacouture PG. Efficacy and safety of controlled release versus immediate release oxycodone randomized, double blind evaluation in patients with chronic back pain. Clin J Pain 1999; 15:179-183.
- 426. Lloyd RS, Costello F, Eves MJ, James IGV, Miller AJ. The efficacy and tolerability of controlled-release dihydrocodeine tablets and combination dextropropoxyphene/paracetamol tablets in patients with severe osteoarthritis of the hips. Curr Med Res Opin 1992; 13:37-48.
- 427. Salzman RT, Roberts MS, Wild J, Fabian C, Reder RF, Goldenheim PD. Can a controlled release oral dose form of oxycodone be used as readily as an immediate release form for the purpose of titrating to stable pain control? *J Pain Symptom Manage* 1999; 18:271-279.
- 428. Seifert CF, Kennedy S. Meperidine is alive and well in the new millennium: Evaluation of meperidine usage patterns and frequency of adverse drug reactions. *Pharmacotherapy* 2004; 24:776-783.
- 429. Rajagopal A, Bruera ED. Improvement in sexual function after reduction of chronic high-dose opioid medication in a cancer survivor. Pain Med 2003; 4:379-383.
- 430. Daniell HW. DHEAS Deficiency during consumption of sustained-action prescribed opioids: Evidence for opioid-induced inhibition of adrenal androgen production. J Pain 2006; 7:901-907.
- Daniell HW. Hypogonadism in men consuming sustained-action oral opioids. J Pain 2002; 3:377-384.
- Pizzi DM. Opioid duration of action linked to increased risk for hypogonadism. Pain Med News, 2012; 10:05.

- Roberts LJ, Finch PM, Pullan PT, Bhagat CI, Price LM. Sex hormone suppression by intrathecal opioids: A prospective study. Clin J Pain 2002; 18:144-148.
- 434. Rajagopal A, Vassilopoulous-Sellin R, Palmer JL, Kaur G, Bruera E. Hypogonadism and sexual dysfunction in male cancer survivors receiving chronic opioid therapy. J Pain Symptom Manage 2003; 26:1055-1061.
- Daniell HW. Opioid endocrinopathy in women consuming prescribed sustained-action opioids for control of nonmalignant pain. J Pain 2008; 9:28-36.
- 436. Tuteja AK, Biskupiak J, Stoddard GJ, Lipman AG. Opioid-induced bowel disorders and narcotic bowel syndrome in patients with chronic non-cancer pain. Neurogastroenterol Motil 2010; 22:424-430.
- Mercadante S. Pathophysiology and treatment of opioid-related myoclonus in cancer patients. *Pain* 1998; 74:5-9.
- 438. Han PK, Arnold R, Bond G, Janson D, Abu-Elmagd K. Myoclonus secondary to withdrawal from transdermal fentanyl: Case report and literature review. J Pain Symptom Manage 2002; 23:66-72.
- 439. Zgierska A, Brown RT, Zuelsdorff M, Brown D, Zhang Z, Fleming MF. Sleep and daytime sleepiness problems among patients with chronic noncancerous pain receiving long-term opioid therapy: A cross-sectional study. J Opioid Manag 2007; 3:317-327.
- 440. Mogri M, Khan MIA, Grant BJB, Mador MJ. Central sleep apnea induced by acute ingestion of opioids. Chest 2008; 133:1484-1488.
- 441. Farney RJ, Walker JM, Cloward TV, Rhondeau S. Sleep-disordered breathing associated with long-term opioid therapy. *Chest* 2003; 123:632-639.
- Zutler M, Holty JE. Opioids, sleep, and sleep-disordered breathing. Curr Pharm Des 2011; 17:1443-1449.
- 443. Guilleminault C, Cao M, Yue HJ, Chawla P. Obstructive sleep apnea and chronic opioid use. *Lung* 2010; 188:459-468.
- 444. Koehler U, Augsten M, Cassel W, Jerrentrup A, Nolte J, Dette F. Sleep-disordered breathing in long-term opioid therapy. Dtsch Med Wochenschr 2010; 135:1125-1128.
- Yue HJ, Guilleminault C. Opioid medication and sleep-disordered breathing. Med Clin North Am 2010; 94:435-446.
- 446. Nolte JE, Dette F, Cassel W, Riese C,

- Augsten M, Koehler U. Long-term opioid therapy and respiratory insufficiency during sleep. *Pneumologie* 2010; 64:241-245.
- Paturi AK, Surani S, Ramar K. Sleep among opioid users. Postgrad Med 2011; 123:80-87.
- 448. Jungquist CR, Karan S, Perlis ML. Risk factors for opioid-induced excessive respiratory depression. *Pain Manag Nurs* 2011; 12:180-187.
- 449. Mystakidou K, Clark AJ, Fischer J, Lam A, Pappert K, Richarz U. Treatment of chronic pain by long-acting opioids and the effects on sleep. *Pain Pract* 2011; 11:282-289.
- Low YH, Clarke CF, Huh BK. Opioidinduced hyperalgesia: A review of epidemiology, mechanisms and management. Singapore Med J 2012; 53:357-360.
- 451. Krishnan S, Salter A, Sullivan T, Gentgall M, White J, Rolan P. Comparison of pain models to detect opioid-induced hyperalgesia. J Pain Res 2012; 5:99-106.
- 452. Raffa RB, Pergolizzi JV Jr. Multi-mechanistic analgesia for opioid-induced hyperalgesia. J Clin Pharm Ther 2012; 37:125-127.
- Martin CM. When medications make pain worse: Opioid-induced hyperalgesia. Consult Pharm 2011; 26:530-542.
- 454. Tompkins DA, Campbell CM. Opioidinduced hyperalgesia: Clinically relevant or extraneous research phenomenon? Curr Pain Headache Rep 2011; 15:129-136.
- Sørensen J, Sjøgren P. The clinical relevance of opioid-induced hyperalgesia remains unresolved. Ugeskr Laeger 2011; 173:965-968.
- 456. Leal Pda C, Clivatti J, Garcia JB, Sakata RK. Opioid-induced hyperalgesia (OIH). Rev Bras Anestesiol 2010; 60:639-647, 355-359-
- 457. Bekhit MH. Opioid-induced hyperalgesia and tolerance. Am J Ther 2010; 17:498-510.
- 458. Fishbain DA, Cole B, Lewis JE, Gao J, Rosomoff RS. Do opioids induce hyperalgesia in humans? An evidencebased structured review. Pain Med 2009; 10:829-839.
- 459. Wang H, Fischer C, Chen G, Weinscheimer N, Gantz S, Schiltenwolf M. Does long-term opioid therapy reduce pain sensitivity of patients with chronic low back pain? Evidence from quantitative sensory testing. Pain Physician 2012; 15:ES135-ES143.
- 460. Wang H, Akbar M, Weinsheimer N,

- Gantz S, Schiltenwolf M. Longitudinal observation of changes in pain sensitivity during opioid tapering in patients with chronic low-back pain. *Pain Med* 2011; 12:1720-1726.
- 461. Compton P, Athanasos P, Elashoff D. Withdrawal hyperalgesia after acute opioid physical dependence in nonaddicted humans: A preliminary study. J Pain 2003; 4:511-519.
- 462. Célèrier E, Rivat C, Jun Y, Laulin JP, Larcher A, Reynier P, Simonnet G. Longlasting hyperalgesia induced by fentanyl in rats: Preventive effect of ketamine. Anesthesiology 2000; 92:465-472.
- 463. Rivat C, Laulin JP, Corcuff JB, Célèrier E, Pain L, Simonnet G. Fentanyl enhancement of carrageenan-induced long-lasting hyperalgesia in rats: Prevention by the N-methyl-D-aspartate receptor antagonist ketamine. Anesthesiology 2002; 96:381-391.
- 464. Koppert W, Sittl R, Scheuber K, Alsheimer M, Schmelz M, Schüttler J. Differential modulation of remifentanilinduced analgesia and postinfusion hyperalgesia by S-ketamine and clonidine in humans. Anesthesiology 2003; 99:152-159.
- 465. Younger J, Barelka P, Carroll I, Kaplan K, Chu L, Prasad R, Gaeta R, Mackey S. Reduced cold pain tolerance in chronic pain patients following opioid detoxification. *Pain Med* 2008; 9:1158-1163.
- 466. Prosser JM, Steinfeld M, Cohen LJ, Derbyshire S, Eisenberg DP, Cruciani RA, Galynker II. Abnormal heat and pain perception in remitted heroin dependence months after detoxification from methadone-maintenance. Drug Alcohol Depend 2008; 95:237-244.
- 467. Taylor-Stokes G, Lobosco S, Pike J, Sadosky AB, Ross E. Relationship between patient-reported chronic low back pain severity and medication resources. Clin Ther 2011; 33:1739-1748.
- 468. Veizi IE, Hayek SM, Narouze S, Pope JE, Mekhail N. Combination of intrathecal opioids with bupivacaine attenuates opioid dose escalation in chronic noncancer pain patients. *Pain Med* 2011; 12:1481-1489.
- 469. Edwards RR, Wasan AD, Michna E, Greenbaum S, Ross E, Jamison RN. Elevated pain sensitivity in chronic pain patients at risk for opioid misuse. J Pain 2011; 12:953-963.
- 470. Chen L, Malarick C, Seefeld L, Wang S, Houghton M, Mao J. Altered quantitative sensory testing outcome in subjects

- with opioid therapy. Pain 2009; 143:65-70.
- 471. Hay JL, White JM, Bochner F, Somogyi AA, Semple TJ, Rounsefell B. Hyperalgesia in opioid-managed chronic pain and opioid-dependent patients. J Pain 2009; 10:316-322.
- Moore P, Dimsdale JE. Opioids, sleep, and cancer-related fatigue. Med Hypotheses 2002; 58:77-82.
- 473. Ersek M, Cherrier MM, Overman SS, Irving GA. The cognitive effects of opioids. *Pain Manag Nurs* 2004; 5:75-93.
- 474. Lembo AJ, Schneier HA, Shiff SJ, Kurtz CB, MacDougall JE, Jia XD, Shao JZ, Lavins BJ, Currie MG, Fitch DA, Jeglinski BI, Eng P, Fox SM, Johnston JM. Two randomized trials of linaclotide for chronic constipation. N Engl J Med 2011; 365:527-536.
- 475. Jansen JP, Lorch D, Langan J, Lasko B, Hermanns K, Kleoudis CS, Snidow JW, Pierce A, Wurzelmann J, Mortensen ER. A randomized, placebo-controlled

- phase 3 trial (Study SB-767905/012) of alvimopan for opioid-induced bowel dysfunction in patients with non-cancer pain. *J Pain* 2011; 12:185-193.
- 476. Mao J, Gold MS, Backonja MM. Combination drug therapy for chronic pain: A call for more clinical studies. J Pain 2011; 12:157-166.
- 477. Irving G, Pénzes J, Ramjattan B, Cousins M, Rauck R, Spierings EL, Kleoudis CS, Snidow JW, Pierce A, Wurzelmann J, Mortensen ER. A randomized, placebo-controlled phase 3 trial (Study SB-767905/013) of alvimopan for opioid-induced bowel dysfunction in patients with non-cancer pain. J Pain 2011; 12:175-184.
- Smith HS, Elliott J. Opioid-inducted androgen deficiency (OPIAD). Pain Physician 2012; 15:ES145-ES156.
- 479. Paulson DM, Kennedy DT, Donovick RA, Carpenter RL, Cherubini M, Techner L, Du W, Ma Y, Schmidt WK, Wallin B, Jackson D. Alvimopan: An oral, peripheral-

- ly acting, mu-opioid receptor antagonist for the treatment of opioid induced bowel dysfunction: A 21-day treatment-randomized clinical trial. *J Pain* 2005; 6:184-192.
- 480. Webster LR, Butera PG, Moran LV, Wu N, Burns LH, Friedmann N. Oxytrex minimizes physical dependence while providing effective analgesia: A randomized controlled trial in low back pain. J Pain 2006; 7:937-946.
- 481. Wilhelmi BG, Cohen SP. A framework for 'driving under the influence of drugs' policy for the opioid using driver. *Pain Physician* 2012; 15:ES215-ES230.
- 482. Daitch J, Frey M, Silver D, Mitnick C, Daitch D, Pergolizzi J. Conversion of chronic pain patients from full-opioid agonists to sublingual buprenorphine. *Pain Physician* 2012; 15:ES59-ES66.
- Colson J, Helm S, Silver S. Office-based opioid dependence treatment. Pain Physician 2012; 15:ES231-ES236.



ANALYSIS

Facing up to the prescription opioid crisis

Deaths resulting from prescription opioids tripled in the United States between 1999 and 2007 and are also increasing in many other countries, including the United Kingdom. **Irfan A Dhalla**, **Navindra Persaud**, and **David N Juurlink** describe how this situation developed and propose several ways to reduce morbidity and mortality from opioids

Irfan A Dhalla *lecturer* ¹²³⁴, Navindra Persaud *research fellow* ³⁵⁶, David N Juurlink *division head, clinical pharmacology* ¹⁴⁷

¹Departments of Medicine and Health Policy, Management and Evaluation, University of Toronto, Toronto, Ontario, Canada; ²Department of Medicine, St Michael's Hospital, Toronto; ⁴Institute for Clinical Evaluative Sciences, Toronto; ⁵Department of Family and Community Medicine, St. Michael's Hospital; ⁶Department of Family and Community Medicine, University of Toronto; ⁷Sunnybrook Research Institute, Toronto

Over the past 25 years, physicians in many countries have become increasingly willing to prescribe opioids for chronic pain with causes other than cancer. The burgeoning use of opioids has been accompanied by a steep increase in opioid related mortality. In the United States, deaths involving opioid analgesics increased from 4041 in 1999 to 14 459 in 2007 (fig 11) and are now more common than deaths from multiple myeloma, HIV, and alcoholic liver disease. Opioid prescribing and opioid related deaths—most of them unintentional and of relatively young people—have also increased elsewhere, including in the United Kingdom. While drug specific data are not universally available, deaths involving oxycodone have increased especially rapidly in several jurisdictions, including Ontario in Canada and Victoria, Australia (fig 21).

The International Narcotics Control Board has noted that addiction to prescription opioids is a problem in almost all countries. For example, the board has estimated that between 1.4 million and 1.9 million Germans are addicted to prescription drugs. In the United Kingdom, the former chair of the House of Commons All Party Parliamentary Group on Drug Misuse has expressed concern that the United Kingdom may face a similar epidemic to that of North America in 5 to 10 years, and one doctor has called the increased prescribing of strong opioids for chronic non-cancer pain in the UK a "disaster in the making." Indeed, deaths involving methadone and codeine roughly doubled in England and Wales between 2005 and 2009, while deaths involving heroin or morphine remained unchanged. Deaths involving tramadol have also become increasingly common in the UK.

In this article, we describe the evolution of the prescription opioid crisis in North America and propose several potential solutions. In addition to reducing morbidity and mortality in countries where the burden of opioid related harm is already high, implementation of these proposals elsewhere could prevent the spread of the crisis to other countries.

Rise of opioid related harm

The therapeutic use of compounds derived from the opium poppy predates written history. The first semi-synthetic opioid, diamorphine, was marketed as a cough suppressant by Bayer in 1898. Its proprietary name—heroin—reflected a keen appreciation of its euphoric properties. However, it soon became clear that heroin was rapidly metabolised to morphine and consequently shared all of its associated risks, including addiction, central nervous system depression, and death. In the early part of the 20th century, the morbidity associated with opioids led many countries to pass laws restricting their use. For example, the United States approved the Harrison Narcotics Tax Act in 1914, making it illegal for physicians to prescribe opioids to treat addiction, and the League of Nations banned heroin outright in 1925. Drug manufacturers responded to these restrictions by synthesising and marketing several new opioids, including oxycodone and hydromorphone. But by the early 1930s, international regulations had been broadened to restrict the sale of all opioids. For the next few decades, opioids were prescribed relatively infrequently.

During the second half of the 20th century, most physicians became comfortable prescribing opioids for acute pain and pain due to cancer. Opioids have improved the quality of life for millions of patients with such pain. In contrast, opioids were rarely prescribed to patients with chronic pain from other causes until the 1980s, when opinion leaders began to advocate their broader use. In the 1990s, coincident with the approval and marketing of several new opioid formulations in North America, the notion that chronic non-cancer pain was under-recognised and undertreated became widespread. By the mid-1990s, the

pendulum had swung sufficiently far that physicians reluctant to prescribe opioids for chronic non-cancer pain came to be criticised as being "opiophobic."

Marketing in the evidence void

Many physicians are unaware that there is no evidence from randomised controlled trials to support the popular assertion that the benefits of long term opioid therapy outweigh the risks. The trials that have been completed were generally short term (less than 16 weeks) and used placebo comparators (rather than paracetamol or non-steroidal anti-inflammatory drugs). Furthermore, because these trials invariably excluded patients at high risk of serious adverse events, neither their safety nor efficacy findings can be generalised to everyday clinical practice. To

The evidence for the use of opioids in chronic non-cancer pain is sufficiently limited that the authors of one Cochrane review concluded that they should not be used even for severe osteoarthritic pain. A recently published observational study supports the assertion that the risks of opioids outweigh the benefits in this setting. The dearth of high quality evidence has left those who write clinical practice guidelines in the unenviable position of having insufficient evidence with which to formulate meaningful recommendations. As a result, rather than recommending for or against the long term use of opioids, some guidelines merely recommend that physicians "consider the evidence related to effectiveness" before deciding to initiate treatment.

Despite the paucity of evidence, drug manufacturers have aggressively promoted opioids for use in patients with chronic non-cancer pain. The case of OxyContin, a sustained release formulation of oxycodone sold by Purdue Pharma in North America, warrants particular consideration because successful legal proceedings against Purdue and several of its executives have made public many aspects of its marketing. 14 15 In court documents and a United States Congressional investigation, Purdue acknowledged that its employees misled physicians about the risk of addiction. Some Purdue employees suggested that OxyContin could be used to "weed out" addicts and drug seekers, 15 while others capitalised on the prevalent misconception that oxycodone is less potent than morphine¹⁵ when the converse is true. Certain aspects of Purdue's marketing methods are particularly remarkable in light of the drug's abuse liability and potential lethality. The manufacturer targeted physicians who prescribed OxyContin frequently, paid its sales representatives large bonuses as an incentive to increase OxyContin sales, and issued coupons entitling new patients to free samples at participating pharmacies.16

Other opioid manufacturers have also been cited for inappropriate marketing. For example, Janssen Pharmaceuticals was warned by the US Food and Drug Administration for making false safety claims and unsubstantiated effectiveness claims about its transdermal fentanyl patch.¹⁷ Similarly, the FDA warned King Pharmaceuticals that "the omission of serious and potentially fatal risks" associated with its morphine-naltrexone product was "especially egregious and alarming in its potential impact on the public health."¹⁸

Reducing opioid related harm

Most clinicians acknowledge that opioid related harm is a major public health problem, but there are no universally accepted solutions. Given the scale of the problem—there are more deaths from prescription opioids in North America than from heroin and cocaine combined—we believe an aggressive approach is necessary. We propose several strategies that, if implemented together, could substantially reduce the number of deaths involving opioid analgesics.

Marketing restrictions

We suggest the abolition of specific marketing practices for prescription drugs with potential for abuse. Drug companies should be prohibited from linking employee compensation with the volume of opioid prescriptions, and coupons entitling new patients to a free prescription should not be permitted for potentially addictive drugs. Additionally, regulatory authorities should ensure that all promotional material for opioids is accurate and adheres to existing regulations. Regulators should evaluate advertisements before they are deployed rather than simply warning manufacturers after misleading claims have been widely disseminated. Marketing that contravenes policy should be discouraged by a meaningful deterrent, so that companies do not come to view penalties as the cost of doing business. It is worth noting that the \$634m (£387m; €440m) fine given to Purdue for misbranding OxyContin represents substantially less than a single year of the drug's sales (US sales for 2010 were \$3.5bn¹⁹).

The ultimate regulatory sanction would be to rescind approval for individual opioid formulations. At least one group with support from people affected by opioid related harm (www. banoxycontin.com) has lobbied the FDA to ban OxyContin. Although this is clearly a radical measure, it may be the only way to effectively counter the durable consequences of Purdue's illegal marketing. In support of this argument is evidence that OxyContin sales in the United States continued to increase after Purdue's guilty plea agreement was widely publicised. Although it could be argued that the withdrawal of one opioid would simply lead to increased use of another, the UK experience after the withdrawal of co-proxamol indicates that this might not be the case.²⁰

Patient and physician registries

Many jurisdictions require that physicians who prescribe methadone for opioid addiction, as well as their patients, register with a governmental or quasi-governmental authority. The reasons for this are that methadone toxicity can be fatal, the drug is often sold illegally, and that some patients seek prescriptions from multiple physicians and pharmacies. Each of these observations is also true for other prescription opioids. In our view, the legitimate privacy concerns associated with registries are offset by public health considerations. Registration of high dose or long term treatment for chronic non-cancer pain would allow education to be targeted at physicians who prescribe opioids frequently or at very high doses. ²¹ ²² Setting a dose threshold for registration may also remind physicians that the risk of opioid related mortality in patients with chronic pain is strongly associated with the prescribed dose. ²³

Real time electronic databases

In some jurisdictions (such as, Kentucky and British Columbia), prescriptions for opioids and other controlled substances are maintained in a centralised database accessible to physicians and pharmacists before they prescribe or dispense a drug. These "real time" electronic databases could make it much harder to obtain opioids from multiple doctors or pharmacies. Real time databases would also help avoid synergistic drug interactions that occur when multiple central nervous system depressants are prescribed and might also strengthen the physician-patient

relationship by allowing the physician to verify a patient's history. Where these databases exist, we believe physicians and pharmacists should be required to access them before prescribing or dispensing opioids.

Education

Given the attention paid to physicians by drug company representatives,16 regulatory authorities should consider educational outreach programmes to improve the appropriateness of opioid prescribing. 20 Educational outreach programmes use some of the same marketing principles as the drug industry (such as, face to face meetings, frequent encounters, and concise reading material) but use independent healthcare professionals. Physicians could be educated about the lack of evidence supporting the long term use of opioids for chronic non-cancer pain, the relative potency of commonly used opioids, the potential for dangerous interactions with sedatives and alcohol and how to screen for drug misuse and diversion, as well as the safety, effectiveness and availability of potential alternatives, including paracetamol, non-steroidal anti-inflammatory drugs, antidepressants and non-pharmacologic treatment options.

Most jurisdictions have yet to implement public education campaigns highlighting the potential hazards of prescription opioids, particularly when combined with alcohol or sedatives. Such initiatives should be seriously considered, particularly in light of the effectiveness of public education campaigns aimed at reducing deaths from motor vehicle collisions, melanoma, and alcohol related illness.

Research

Finally, drug companies and research funding agencies should encourage and support well designed studies to characterise the patient populations that stand to benefit from long term opioid treatment. The FDA and the European Medicines Agency should go further and mandate long term trials to better delineate the circumstances in which the benefits of opioids justify the potential risks. Industry initiated long term clinical trials are a matter of course in oncology and cardiovascular medicine, yet no such trials have been conducted on the use of opioids for chronic non-cancer pain.

Conclusion

Although opioids are a valuable option for the treatment of acute pain and chronic cancer pain, the risk:benefit ratio is not nearly as clear in patients with non-cancer pain. With more than 1000 deaths every month in the United States, the risks of long term opioid therapy may outweigh the benefits in unselected populations. Maintaining access to opioid analgesics for appropriately selected patients while striving for major reductions in opioid related deaths is a challenging objective that must be a priority in the years ahead.

We thank Arthur Slutsky, Allan Detsky, Lewis Nelson, Donald Redelmeier, Tara Kiran, Moira Kapral, and Lorraine Ferris for helpful advice and Angela Rintoul for providing the raw data for fig 2. Contributors and sources: All three authors are practising physicians who regularly prescribe opioids. DNJ and IAD have published several papers describing opioid related harm in Ontario, Canada. Both also

serve on the Committee to Evaluate Drugs, which makes recommendations to the Ministry of Health and Long Term Care in Ontario regarding which drugs should be paid for publicly. IAD wrote the first draft of this manuscript. DNJ and NP revised the draft. All authors approved the submitted version. IAD is the guarantor.

Competing interests: All authors have completed the ICJME unified disclosure form at www.icmje.org/coi_disclosure.pdf (available on request from the corresponding author) and declare no support from any organisation for the submitted work; no financial relationships with any organisations that might have an interest in the submitted work in the previous three years, and no other relationships or activities that could appear to have influenced the submitted work.

Provenance and peer review: Not commissioned; externally peer reviewed.

- Warner M, Chen LH, Makuc DM. Increase in fatal poisonings involving opioid analgesics in the United States, 1999-2006. NCHS data brief. www.cdc.gov/nchs/data/databriefs/ db22.pdf
- Dhalla IA, Mamdani MM, Sivilotti MLA, Kopp A, Qureshi O, Juurlink DN. Prescribing of opioid analgesics and related mortality before and after the introduction of long-acting oxycodone. CMAJ 2009;181:891-6.
- Rintoul AC. Dobbin MD. Drummer OH, Ozanne-Smith J. Increasing deaths involving oxycodone, Victoria, Australia, 2000-09. Inj Prev 2011;17:254-9.
- National Centre for Health Statistics. QuickStats: number of poisoning deaths involving opioid analgesics and other drugs or substances—United States, 1999-2007. MMWR 2010;59:1026, www.cdc.gov/mmwr/index2010.html.
- United Nations. Report of the International Narcotics Control Board for 2009. www.incb. org/pdf/annual-report/2009/en/AR_09_English.pdf.
- Spence D. Pain revisited: evidence for opioids. BMJ 2010;340:c2659.
- Office for National Statistics. Deaths related to drug poisoning, England and Wales. www. statistics.gov.uk/statbase/ssdataset.asp?vlnk=7892
- Andersen S, Leikersfeldt G. Management of chronic non-malignant pain. Br J Clin Pract 1996:50:324-30.
- Noble M, Tregear SJ, Treadwell JR, Schoelles K, Noble M. Long-term opioid therapy for chronic noncancer pain: a systematic review and meta-analysis of efficacy and safety. Pain Sympt Manage 2008;35:214-28.
- Chou R. Ballantyne JC, Fanciullo GJ, Fine PG, Miaskowski C, Research gaps on use of opioids for chronic noncancer pain: findings from a review of the evidence for an American Pain Society and American Academy of Pain Medicine clinical practice guideline. J Pain 2009;10:147-59.
- Nüesch E, Ruties AWS, Husni E, Jüni P, Oral or transdermal opioids for osteoarthritis of 11 the knee or hip. Cochrane Database Syst Rev 2009;4:CD003115.
- Solomon DH, Rassen JA, Glynn RJ, Lee J, Levin R, Schneeweiss S. The comparative safety of analgesics in older adults with arthritis. Arch Intern Med 2010;170:1968-76.
- Furlan AD, Reardon R, Weppler C, National Opioid Use Guideline Group. Opioids for chronic noncancer pain: a new Canadian practice guideline. CMAJ 2010;182:923-30
- Van Zee A. The promotion and marketing of oxycontin: commercial triumph, public health tragedy, Am J Public Health 2009;99:221-7.
- United States of America v The Purdue Frederick Company Inc. Agreed statement of facts. United States District Court, Western District of Virginia. www.vawd.uscourts.gov/ PurdueFrederickCo/Exhibit-B.pdf. Accessed: 2010 Nov 11.
- United States General Accounting Office, Oxycontin abuse and diversion and efforts to address the problem. 2003. www.gao.gov/new.items/d04110.pdf.
- US Department of Health and Human Services. Warning letter: Duragesic (fentanyl transdermal system), 2 September, 2004, www.fda.gov/downloads/Drugs GuidanceComplianceRegulatoryInformation/EnforcementActivitiesbyFDA/ WarningLettersandNoticeofViolationLetterstoPharmaceuticalCompanies/ucm054726.pdf.
- US Department of Health and Human Services. Warning letter: EMBEDA™ (morphine sulfate and naltrexone hydrochloride) extended release capsules for oral use. 8 October 2009. www.fda.gov/downloads/AdvisoryCommittees/CommitteesMeetingMaterials/Drugs/ AnestheticAndLifeSupportDrugsAdvisoryCommittee/UCM233236.pdf.
- 19 Pharmaceutical sales 2010. www.drugs.com/top200.html.
- Hawton K, Bergen H, Simkin S, Brock A, Griffiths C, Romeri E, et al. Effect of withdrawal of co-proxamol on prescribing and deaths from drug poisoning in England and Wales: time series analysis. BMJ 2009;338:b2270.
- Dhalla IA, Mamdani MM, Gomes T, Juurlink DN. Clustering of opioid prescribing and opioid-related mortality among family physicians in Ontario. Can Fam Physician
- 22 Gomes T, Juurlink DN, Dhalla IA, Paterson JM, Mamdani MM. Opioid dose and
- drug-related mortality in patients with nonmalignant pain. *Arch Intern Med* 2011;171:686-93. Soumerai SB, Avorn J. Principles of educational outreach ("academic detailing") to improve clinical decision making. JAMA 1990;263:549.

Accepted: 1 August 2011

Cite this as: BMJ 2011:343:d5142

© BMJ Publishing Group Ltd 2011

Figures

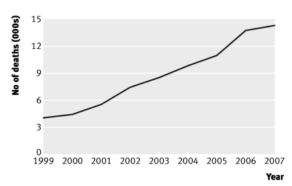


Fig 1 Deaths involving opioid analgesics in the United States¹⁴

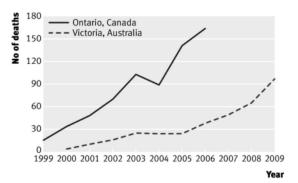


Fig 2 Deaths involving oxycodone in Ontario, Canada (data from Dhalla et al² updated with coroner's data) and Victoria, Australia⁵

Responsible Prescribing Practices

April 10-12, 2012 Walt Disney World Swan Resort



Learning Objectives:

- 1. Describe how cautious, evidence-based prescribing practices can lower opioid-related overdose deaths while maintaining appropriate access for medically needed treatment of chronic pain.
- 2. Identify "best practice" strategies that can be used by clinicians for pain management treatment.
- 3. Explain evidence-based practice and policies for provider education and patient education programs being utilized across the US.



Disclosure Statement

 All presenters for this session, Dr. Rollin M. Gallagher, Dr. Andrew Kolodny, and Robert Sproul, have disclosed no relevant, real or apparent personal or professional financial relationships.



The Opium Poppy

Papaver Somniferum



Crude Opium Latex on Poppy Head






Opioids


- Morphine
- Codeine
- Heroin
- Hydrocodone (Vicodin, Lortab)
- Methadone
- Oxycodone (Percodan, Oxycontin)
- Hydromorphone (Dilaudid)
- Meperidine (Demerol)



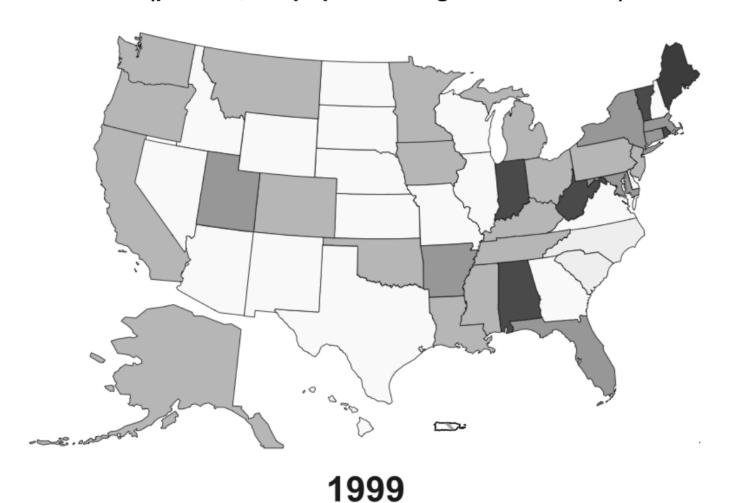


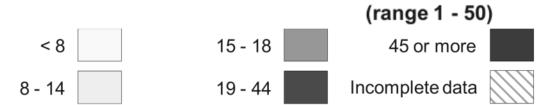


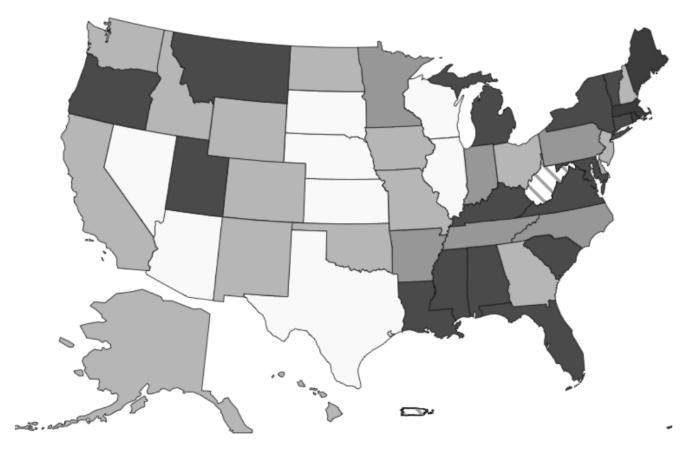









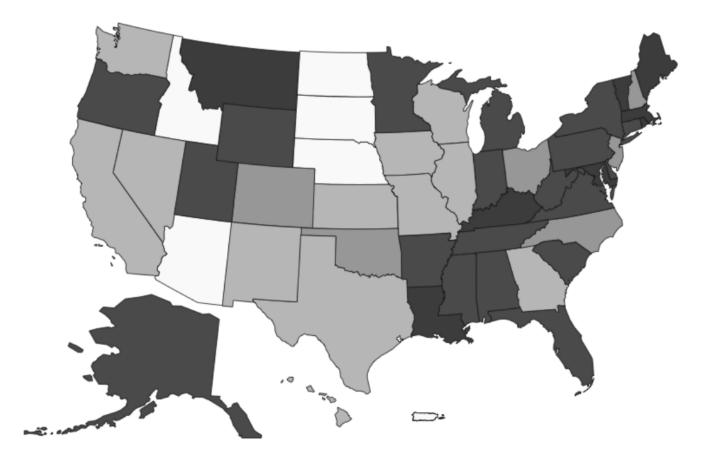




2001


(range 1 - 71)

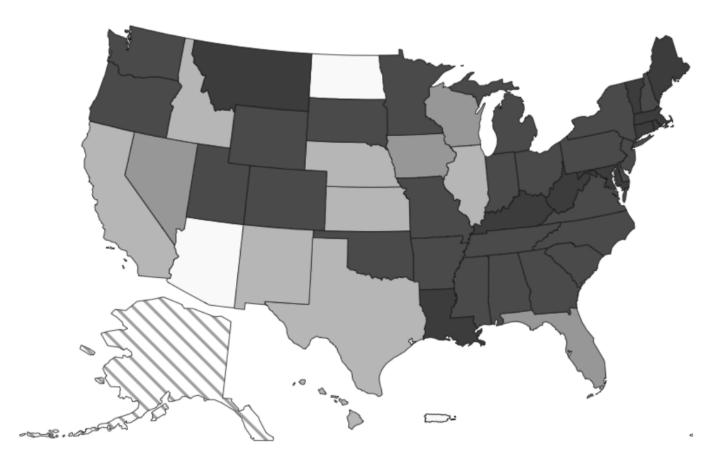




2003


(range 2 - 139)

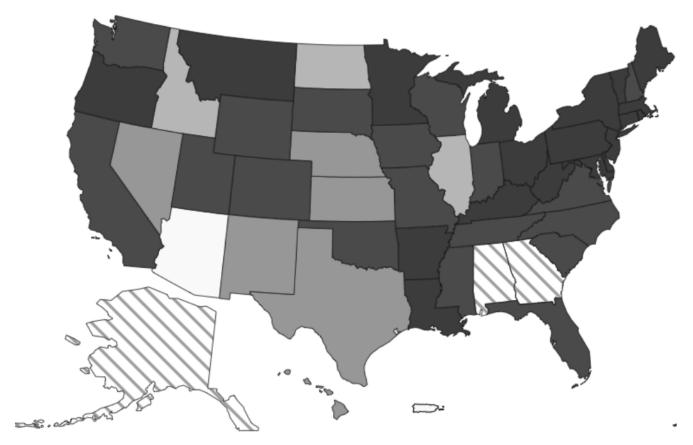




2005

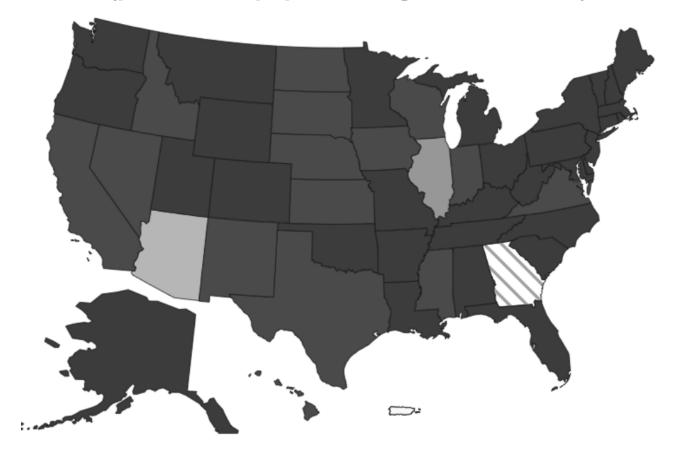
(range 0 - 214)





2007 (range 1 – 340)



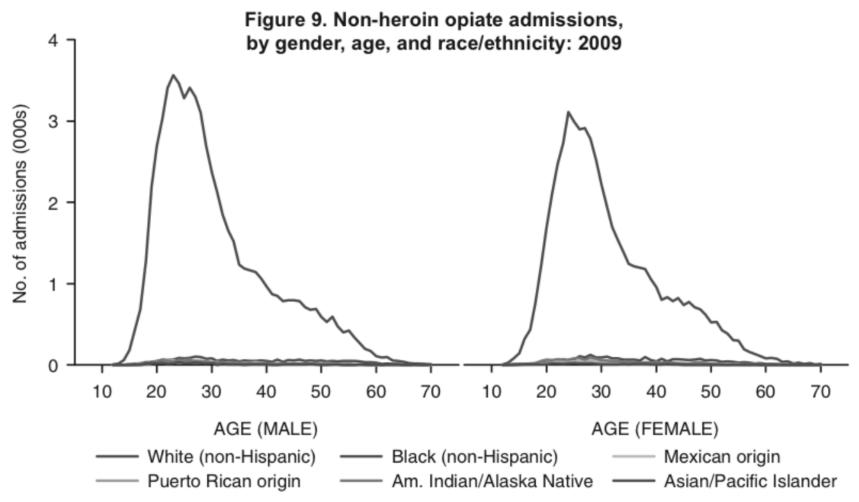


2009

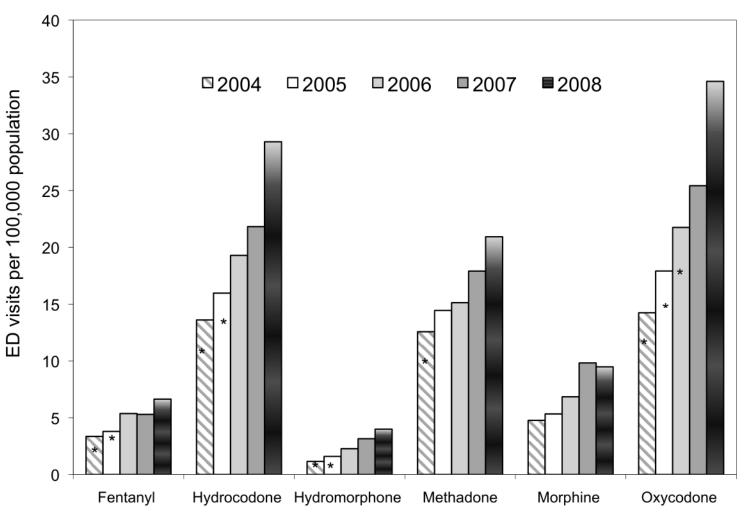
(range 1 - 379)



Characteristics of opioid-addicted, treatment-seeking patients



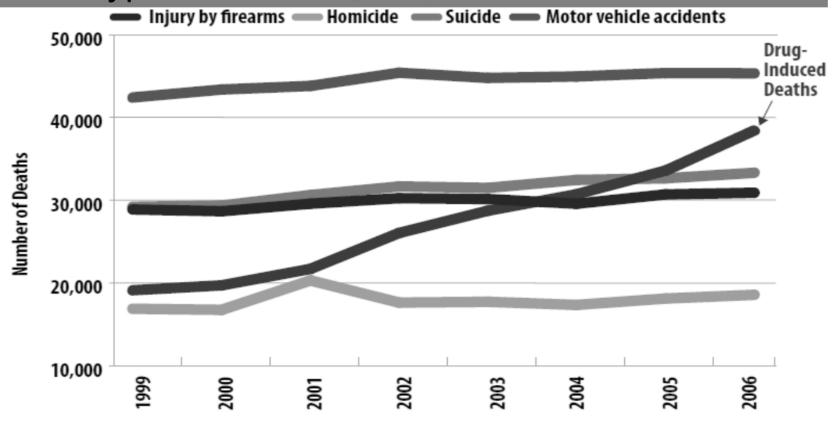
Rates of ED visits for nonmedical use of selected opioid analgesics increased significantly in the US



^{*} Indicates a rate that was significantly less than the rate in 2008.

Note: Drug types include combination products, e.g, combinations of oxycodone and aspirin.

Number of drug-induced deaths compared with other types of deaths, US, 1999-2006



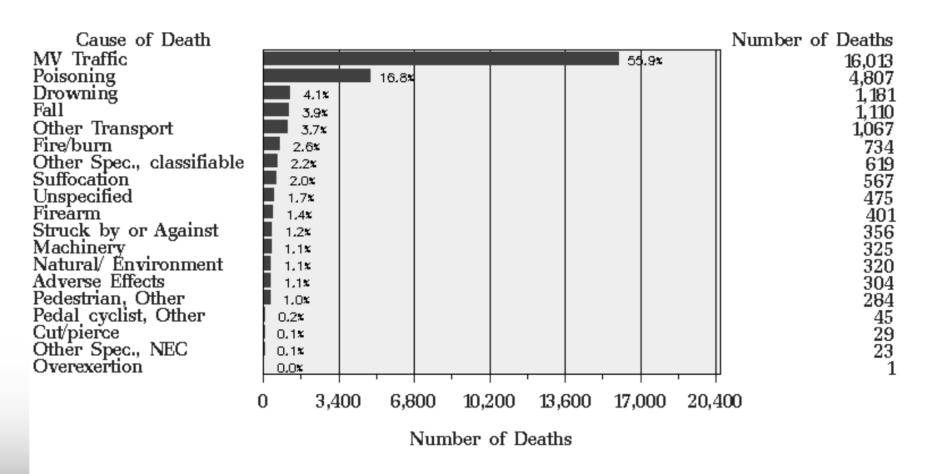
Causes of death attributable to drugs include accidental or intentional poisonings by drugs, drug psychoses, drug dependence, and nondependent use of drugs. Drug-induced causes exclude accidents, homicides, and other causes indirectly related to drug use.

Not all cause categories are mutually exclusive.

Source: National Center for Health Statistics/CDC, National Vital Statistics Report, Deaths: Final Data for 2006 (April 2009).

1996, United States

Unintentional Injuries and Adverse Effects Ages 19-50, White, Non-Hispanic*, Both Sexes Total Deaths: 28,661



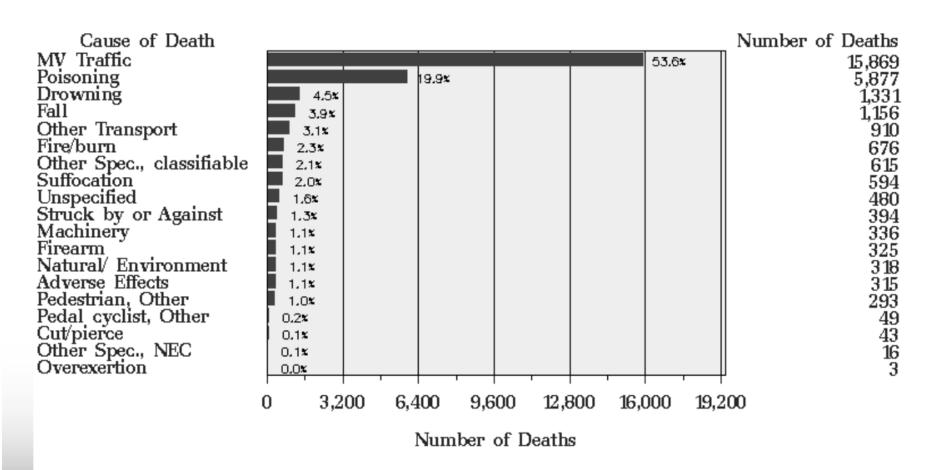
NEC means Not Elsewhere Classifiable.

WISQARS TM Produced by: Office of Statistics and Programming, National Center for Injury Revention and Control, Centers for Disease Control and Prevention

Data Source National Center for Health Statistics (NCHS), National Vital Statistics System

1998, United States

Unintentional Injuries and Adverse Effects Ages 19-50, White, Non-Hispanic*, Both Sexes Total Deaths: 29,600



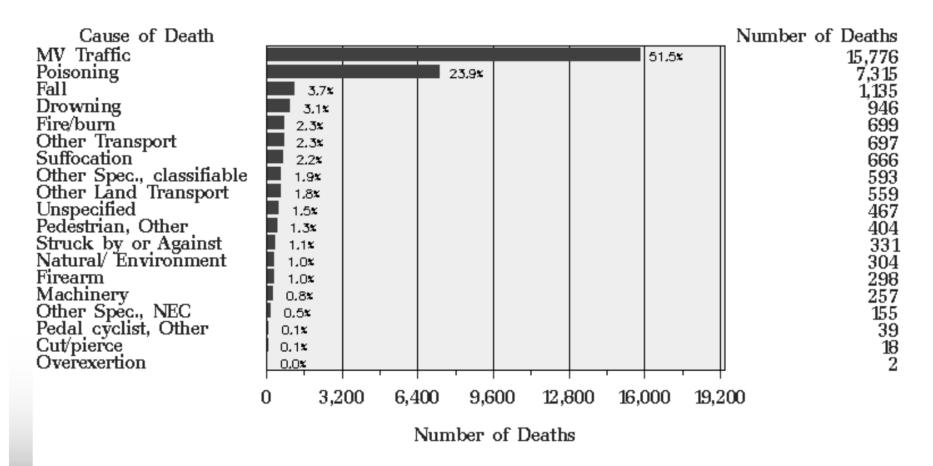
NEC means Not Elsewhere Classifiable.

WISQARS TM Produced by: Office of Statistics and Programming, National Center for Injury Prevention and Control, Centers for Disease Control and Prevention

Data Source National Center for Health Statistics (NCHS), National Vital Statistics System

2000, United States

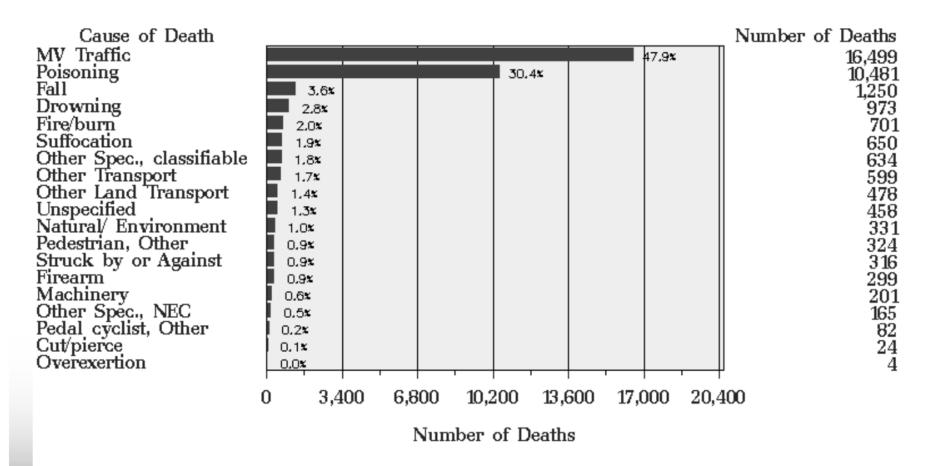
Unintentional Injuries
Ages 19-50, White, Non-Hispanic, Both Sexes
Total Deaths: 30,661



NEC means Not Elsewhere Classifiable.

WISQARS TM Produced by: Office of Statistics and Programming, National Center for Injury Revention and Control, Centers for Disease Control and Prevention Data Source - National Center for Health Statistics (NCHS), National Vital Statistics System

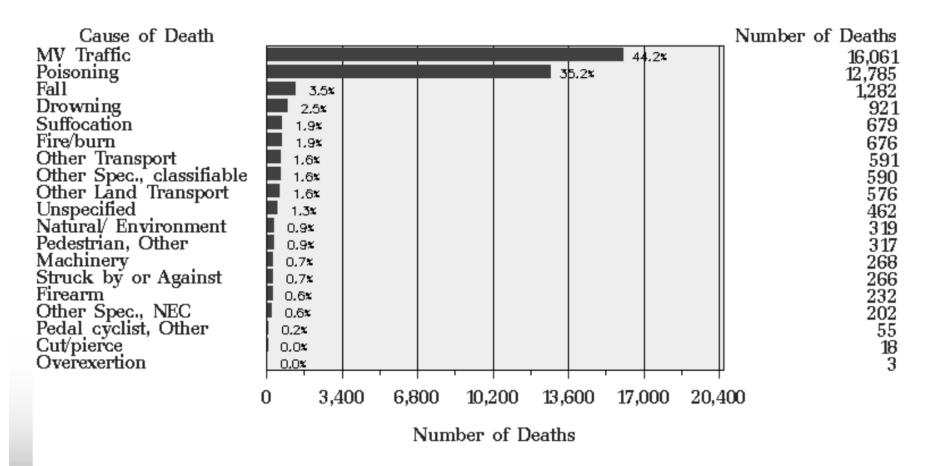
Unintentional Injuries
Ages 19-50, White, Non-Hispanic, Both Sexes
Total Deaths: 34,469



NEC means Not Elsewhere Classifiable.

WISQARS TM Produced by: Office of Statistics and Programming, National Center for Injury Revention and Control, Centers for Disease Control and Prevention Data Source - National Center for Health Statistics (NCHS), National Vital Statistics System

Unintentional Injuries
Ages 19-50, White, Non-Hispanic, Both Sexes
Total Deaths: 36,303

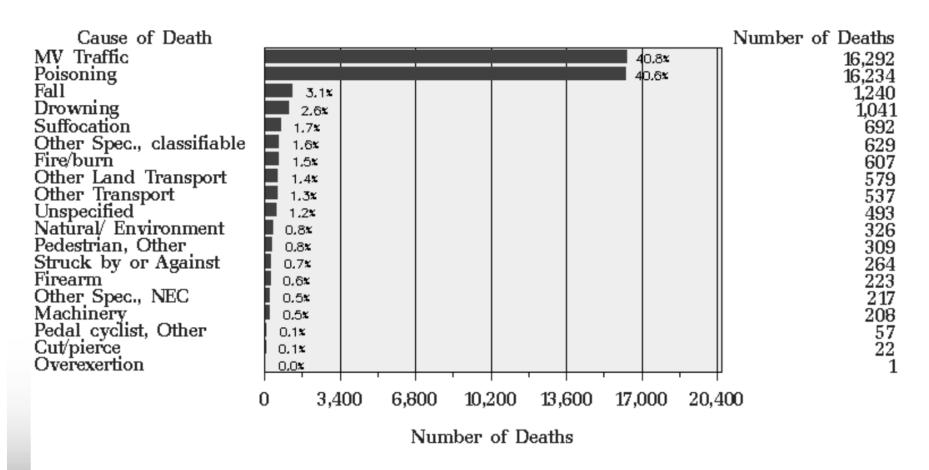


NEC means Not Elsewhere Classifiable.

WISQARS TM Produced by: Office of Statistics and Programming, National Center for Injury Revention and Control, Centers for Disease Control and Prevention

Data Source National Center for Health Statistics (NCHS), National Vital Statistics System

Unintentional Injuries
Ages 19-50, White, Non-Hispanic, Both Sexes
Total Deaths: 39,971



NEC means Not Elsewhere Classifiable.

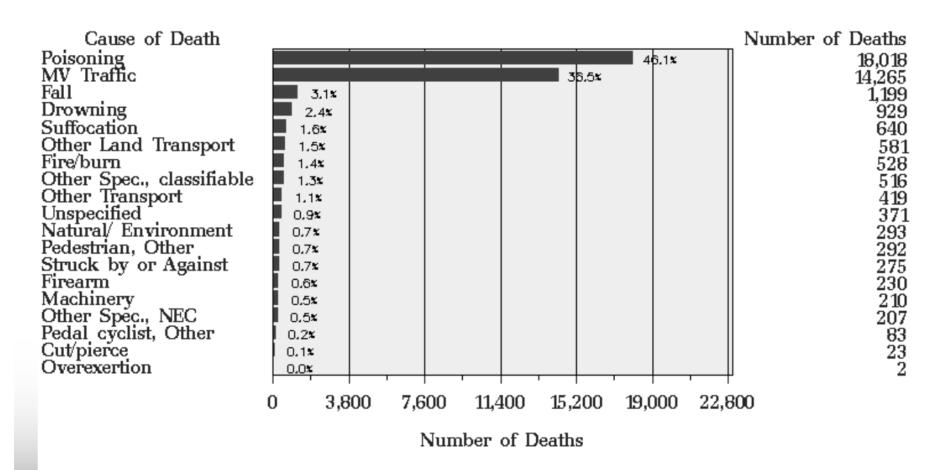
WISQARS TM Produced by: Office of Statistics and Programming, National Center for Injury Prevention and Control, Centers for Disease Control and Prevention

Data Source National Center for Health Statistics (NCHS), National Vital Statistics System

Unintentional Injuries

Ages 19-50, White, Non-Hispanic, Both Sexes

Total Deaths: 39,081

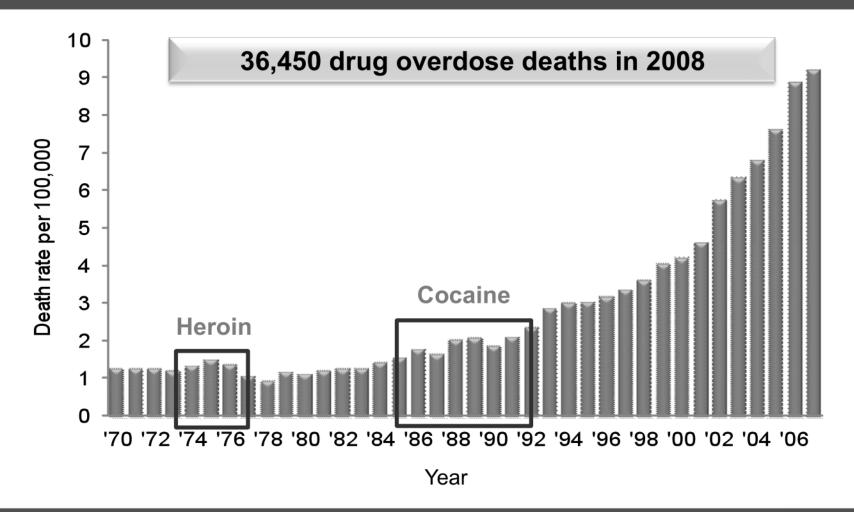


NEC means Not Elsewhere Classifiable.

WISQARS TM Produced by: Office of Statistics and Programming, National Center for Injury Revention and Control, Centers for Disease Control and Prevention

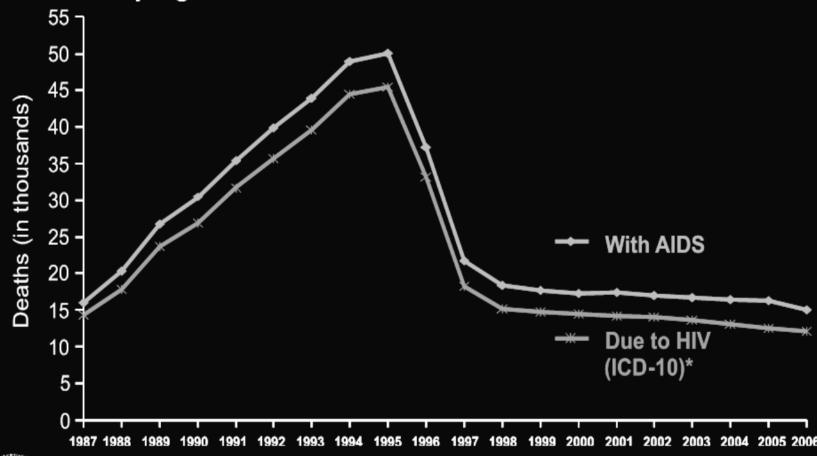
Data Source - National Center for Health Statistics (NCHS), National Vital Statistics System

Unintentional Drug Overdose Deaths United States, 1970–2007





Comparison of Mortality Data from AIDS Case Reports and Death Certificates in Which HIV Disease Was Selected as the Underlying Cause of Death, United States, 1987–2006

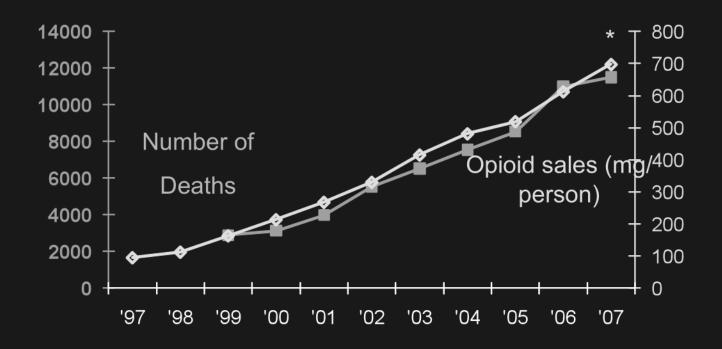




*For comparison with data for 1999 and later years, data in the bottom (red) line for 1987–1998 were modified to account for *ICD-10* rules instead of *ICD-9* rules.

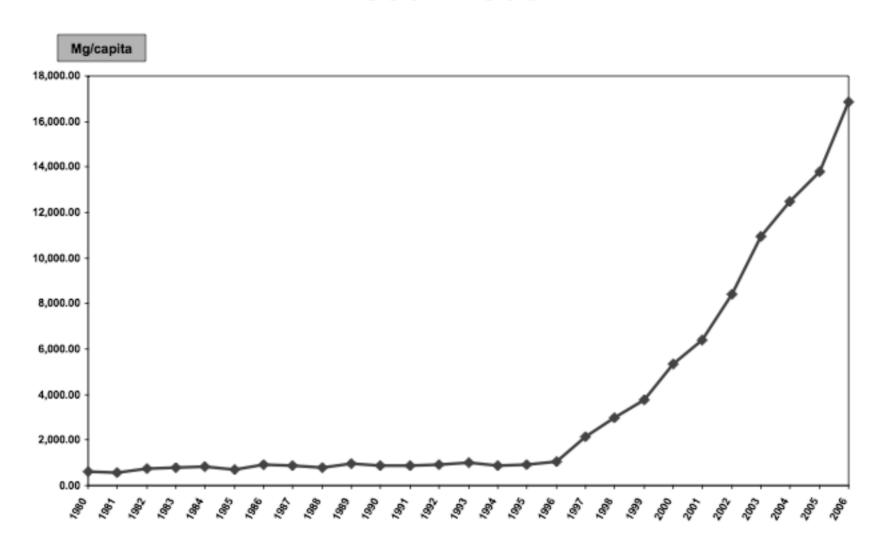


Unintentional overdose deaths involving opioid analgesics parallel per capita sales of opioid analgesics in morphine equivalents by year, U.S., 1997-2007



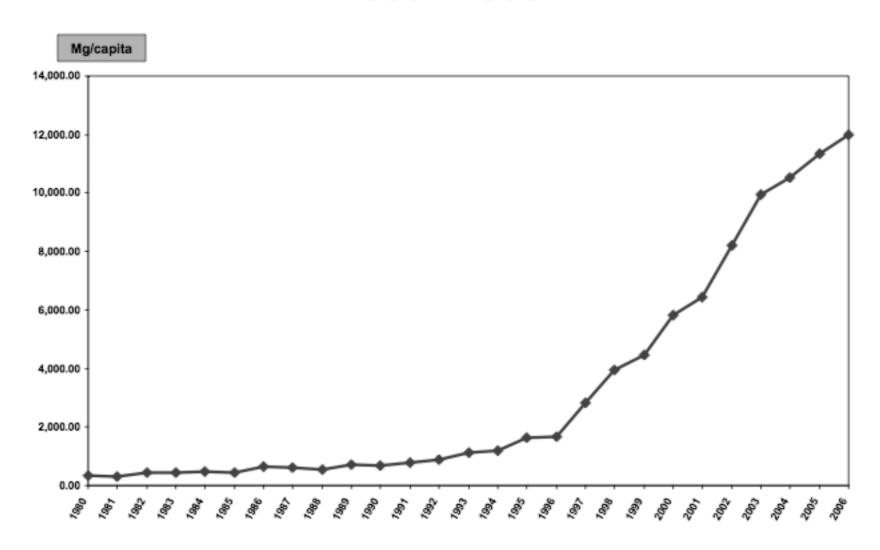
Source: National Vital Statistics System, multiple cause of death dataset, and DEA ARCOS * 2007 opioid sales figure is preliminary.

New York Consumption of Oxycodone 1980 - 2006



Sources: U.S. Dept of Justice, Drug Enforcement Administration, Office of Diversion Control

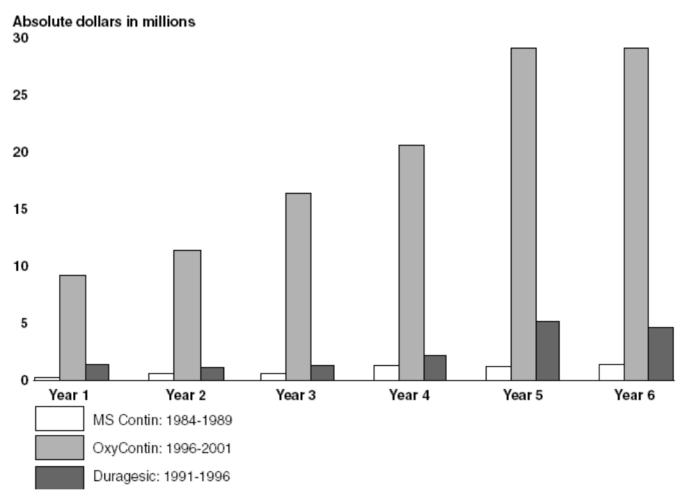
New York Consumption of Hydrocodone 1980 - 2006



Sources: U.S. Dept of Justice, Drug Enforcement Administration, Office of Diversion Control

Dollars Spent Marketing OxyContin (1996-2001)

Figure 1: Promotional Spending for Three Opioid Analgesics in First 6 Years of Sales



Source: United States General Accounting Office: Dec. 2003, "OxyContin Abuse and Diversion and Efforts to Address the Problem."

Industry-influenced "Education" on Opioids for Chronic Non-Cancer Pain Emphasizes:


- Opioid addiction is rare in pain patients.
- Physicians are needlessly allowing patients to suffer because of "opiophobia."
- Opioids are safe and effective for chronic pain.
- Opioid therapy can be easily discontinued.


Photo taken at the The 7th International Conference on Pain and Chemical Dependency, June 2007



Federation of State Medical Boards of the United States, Inc

Model Policy for the Use of Controlled Substances for the Treatment of Pain







The Emperor's New Paradigm:

Patient Selection, Risk Stratification & Monitoring

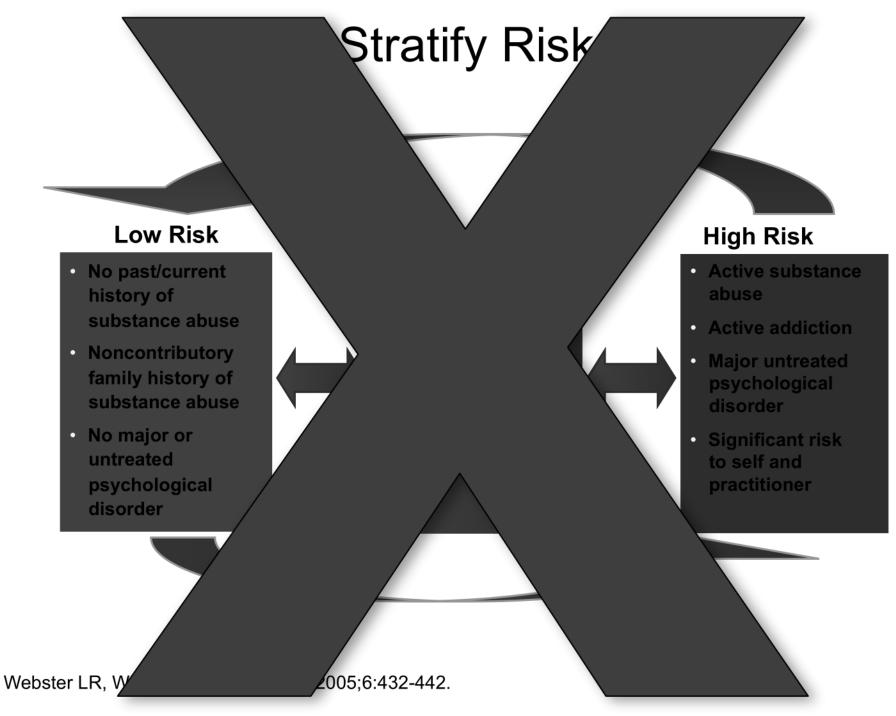




Chronic Opioid Therapy Guidelines Trial of Opioid The Patient sessment **Continue Opioid** Implement Exit Strategy Therapy

Chou R, et al. *J Pain.* 2009;10:113-130.

^{*}Clinician accepting primary responsibility for a patient's overall medical care.

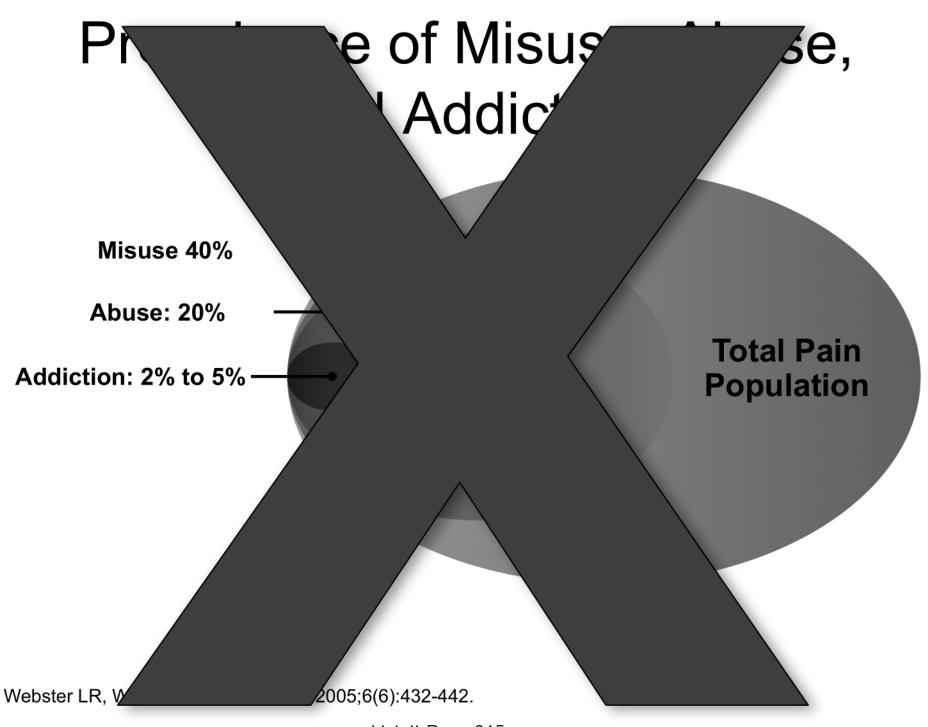


Vol. II Page 313

Clozapine vs Opioids Comparison of methods for preventing serious adverse events

	Clozapine for Schizophrenia	Opioids for Chronic Pain
Evidence-Based Treatment	Yes	No
Adverse Event (AE) Risk(%)	Agranulocytosis 1%	Addiction 25%
Routine lab monitoring	Weekly WBCs	Urine Toxicology
Monitoring can prevent AE	Yes	No
Patient Registry	Yes	No





Vol. II Page 315

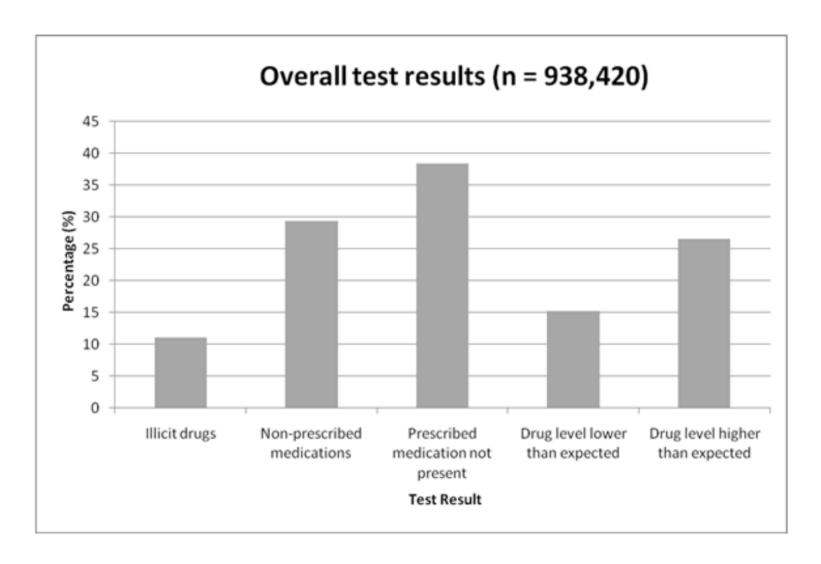
Monitoring Aberrant Drug-taking Pehavior

- Probably predictive
 - Selling prescrip
 - Prescription forge
 - Stealing or borrowing patient's drugs
 - Injecting oral formulation
 - Obtaining prescription do non-medical sources
 - Concurrent abuse of drugs
 - Multiple unsance escalations
 - Recurrent p

Portency 1998

complaining about higher doses loarding during periods of ced symptoms equesting specific drugs cquisition of similar drugs from er medical sources nctioned dose escalation res ved use of the drug to er symptom vchic effects not clinician

Urine Tox Results in Chronic Pain Patients on Opioid Therapy



Source: Couto JE, Goldfarb NI, Leider HL, Romney MC, Sharma S. High rates of inappropriate drug use in the chronic pain population. *Popul Health Manag.* 2009;12(4):185–190.

Controlling the epidemic:

A Three-pronged Approach

Primary Prevention- prevent new cases of opioid addiction

 Secondary Prevention- provide people who are addicted with effective treatment

 Supply control- collaborate with law enforcement, DEA and OPMC to overprescribing and black-market availability

Develop and Implement a Standard of Care

Opioid Prescribing in 2012-The Wild West



Opioid Prescribing Rules

- Require urine toxicology for all patients receiving longterm opioid therapy
- •Require a physical exam and documentation that alternative treatments have failed
- Set dosing limits to prevent high dose prescribing
- Require screening for addiction before & during treatment
- Require screening for depression before initiating therapy
- Mandate training in pain and addiction



Limit Pharma Influence

- Prohibit drug rep detailing for opioids
- Consider legal action against opioid manufacturers
- Advocacy with FDA:
 - to limit approval of new opioids
 - Up-schedule hydrocodone combos (Vicodin)
 - Label changes for all opioids



Summary

 The United States is facing a public health crisis fueled by overprescribing of opioids.

- Prescribers and the public need to be better informed about risks of opioid use/misuse
- Interventions to bring this epidemic under control are within our grasp.



Questions?

